Data sheet



SIMATIC S7-1500, CPU bundle Consisting of: CPU 1518-4 PN/DP MFP (6ES7518-4AX00-1AB0), including C/C++ Runtime and OPC UA Runtime license, work memory 4 MB for program and 20 MB for data, 1st interface: PROFINET IRT with 2-port switch, 2nd interface: PROFINET RT, 3rd interface: PROFINET basic services, 4th interface: PROFIBUS, 1 ns bit performance, SIMATIC memory card (min. 2 GB) required

General information	
Product type designation	CPU 1518-4 PN/DP MFP
HW functional status	FS01
Firmware version	V2.8
Product function	
● I&M data	Yes; I&M0 to I&M3
• Isochronous mode	Yes; Distributed and central; with minimum OB $6x$ cycle of $125~\mu s$ (distributed) and $1~ms$ (central)
Engineering with	
 STEP 7 TIA Portal configurable/integrated from version 	V16 (FW V2.8) / V15 (FW V2.5) or higher
Configuration control	
via dataset	Yes
Display	
Screen diagonal [cm]	6.1 cm
Control elements	
Number of keys	6
Mode selector switch	1

PNAP

Supply voltage	
Type of supply voltage	24 V DC
permissible range, lower limit (DC)	19.2 V
permissible range, upper limit (DC)	28.8 V
Reverse polarity protection	Yes
Mains buffering	165
	5 ms
Mains/voltage failure stored energy time	
Repeat rate, min.	1/s
Input current	
Current consumption (rated value)	1.7 A
Current consumption, max.	2 A
Inrush current, max.	2.7 A; Rated value
l²t	0.02 A²-s
Dawar	
Power Infeed power to the backplane bus	12 W
Power consumption from the backplane bus	35 W
(balanced)	35 VV
(balanced)	
Power loss	
Power loss, typ.	29 W
Memory	
Number of slots for SIMATIC memory card	1
SIMATIC memory card required	Yes
Work memory	
• integrated (for program)	4 Mbyte
• integrated (for data)	20 Mbyte
• integrated (for CPU function library of CPU	50 Mbyte; Note: The "CPU function library of the CPU" are C/C++
Runtime)	blocks for the user program that were created using the SIMATIC
. variancy	ODK 1500S or Target 1500S.
Working moment for additional functions	
Working memory for additional functions	
Integrated (for C/C++ Runtime application)	512 Mbyte
Integrated (for C/C++ Runtime application)	512 Mbyte
Integrated (for C/C++ Runtime application) Load memory	
Integrated (for C/C++ Runtime application)	512 Mbyte 32 Gbyte; The memory card must have at least 2 GB of space on it
Integrated (for C/C++ Runtime application) Load memory	32 Gbyte; The memory card must have at least 2 GB of space on
 Integrated (for C/C++ Runtime application) Load memory Plug-in (SIMATIC Memory Card), max. 	32 Gbyte; The memory card must have at least 2 GB of space on
 Integrated (for C/C++ Runtime application) Load memory Plug-in (SIMATIC Memory Card), max. Backup maintenance-free 	32 Gbyte; The memory card must have at least 2 GB of space on it
Integrated (for C/C++ Runtime application) Load memory Plug-in (SIMATIC Memory Card), max. Backup maintenance-free CPU processing times	32 Gbyte; The memory card must have at least 2 GB of space on it
Integrated (for C/C++ Runtime application) Load memory Plug-in (SIMATIC Memory Card), max. Backup maintenance-free CPU processing times for bit operations, typ.	32 Gbyte; The memory card must have at least 2 GB of space on it Yes 1 ns
 Integrated (for C/C++ Runtime application) Load memory Plug-in (SIMATIC Memory Card), max. Backup maintenance-free CPU processing times for bit operations, typ. for word operations, typ. 	32 Gbyte; The memory card must have at least 2 GB of space on it Yes 1 ns 2 ns
Integrated (for C/C++ Runtime application) Load memory Plug-in (SIMATIC Memory Card), max. Backup maintenance-free CPU processing times for bit operations, typ. for word operations, typ. for fixed point arithmetic, typ.	32 Gbyte; The memory card must have at least 2 GB of space on it Yes 1 ns 2 ns 2 ns
Integrated (for C/C++ Runtime application) Load memory Plug-in (SIMATIC Memory Card), max. Backup maintenance-free CPU processing times for bit operations, typ. for word operations, typ.	32 Gbyte; The memory card must have at least 2 GB of space on it Yes 1 ns 2 ns

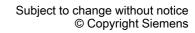


Number of claments (total)	12 000: Blocks (OR FR FC DR) and LIDTs
Number of elements (total)	12 000; Blocks (OB, FB, FC, DB) and UDTs
Number range	1 60 999; subdivided into: number range that can be used by the user: 1 59 999, and number range of DBs created via SFC 86: 60 000 60 999
• Size, max.	16 Mbyte; For DBs with absolute addressing, the max. size is 64 KB
FB	
Number range	0 65 535
• Size, max.	1 Mbyte
FC	
Number range	0 65 535
• Size, max.	1 Mbyte
ОВ	
• Size, max.	1 Mbyte
 Number of free cycle OBs 	100
 Number of time alarm OBs 	20
 Number of delay alarm OBs 	20
 Number of cyclic interrupt OBs 	20; with minimum OB 3x cycle of 100 μs
 Number of process alarm OBs 	50
 Number of DPV1 alarm OBs 	3
 Number of isochronous mode OBs 	3
Number of technology synchronous alarm OBs	2
 Number of startup OBs 	100
 Number of asynchronous error OBs 	4
 Number of synchronous error OBs 	2
Number of diagnostic alarm OBs	1
Nesting depth	
• per priority class	24
Counters, timers and their retentivity	
S7 counter	
Number	2 048
Retentivity	
— adjustable	Yes
IEC counter	
• Number	Any (only limited by the main memory)
Retentivity	
— adjustable	Yes
S7 times	
Number	2 048
Retentivity	
— adjustable	Yes



IEC timer	
	Any (only limited by the main memory)
• Number	Any (only limited by the main memory)
Retentivity	
— adjustable	Yes
Data areas and their retentivity	
Retentive data area (incl. timers, counters, flags),	768 kbyte; In total; available retentive memory for bit memories,
max.	timers, counters, DBs, and technology data (axes): 700 KB
Extended retentive data area (incl. timers, counters,	20 Mbyte; When using PS 6 0W 24/48/60 V DC HF
flags), max.	
Flag	
Number, max.	16 kbyte
 Number of clock memories 	8; 8 clock memory bit, grouped into one clock memory byte
Data blocks	
Retentivity adjustable	Yes
 Retentivity preset 	No
Local data	
• per priority class, max.	64 kbyte; max. 16 KB per block
Address orga	
Address area Number of IO modules	16 384; max. number of modules / submodules
I/O address area	
• Inputs	32 kbyte; All inputs are in the process image
Outputs	32 kbyte; All outputs are in the process image
·	oz kbyte, 7 ili outputs are ili the process illiage
per integrated IO subsystem	32 kbyte; Max. 32 KB via X1; max. 8 KB via X2 or X3
— Inputs (volume)	
— Outputs (volume)	32 kbyte; Max. 32 KB via X1; max. 8 KB via X2 or X3
per CM/CP	
— Inputs (volume)	8 kbyte
— Outputs (volume)	8 kbyte
Subprocess images	
 Number of subprocess images, max. 	32
Hardware configuration	
Number of distributed IO systems	64; A distributed I/O system is characterized not only by the
	integration of distributed I/O via PROFINET or PROFIBUS
	communication modules, but also by the connection of I/O via AS-
	i master modules or links (e.g. IE/PB-Link)
Number of DP masters	
• integrated	1
• Via CM	8; A maximum of 8 CMs/CPs (PROFIBUS, PROFINET, Ethernet)
No wak are of 10 Combined	can be inserted in total
Number of IO Controllers	2
integrated	2

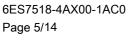


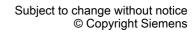


☼ PNAP

6ES7518-4AX00-1AC0

• Via CM	8; A maximum of 8 CMs/CPs (PROFIBUS, PROFINET, Ethernet) can be inserted in total
Rack	
Modules per rack, max.	32; CPU + 31 modules
Number of lines, max.	1
PtP CM	
Number of PtP CMs	the number of connectable PtP CMs is only limited by the number of available slots
Time of day	
Clock	
• Type	Hardware clock
Backup time	6 wk; At 40 °C ambient temperature, typically
 Deviation per day, max. 	10 s; Typ.: 2 s
Operating hours counter	
Number	16
Clock synchronization	
supported	Yes
• to DP, master	Yes
• in AS, master	Yes
• in AS, slave	Yes
• on Ethernet via NTP	Yes
Interfaces	
Number of PROFINET interfaces	3
Number of PROFIBUS interfaces	1
1. Interface	
Interface types	
• RJ 45 (Ethernet)	Yes; X1
Number of ports	2
integrated switch	Yes
Protocols	
IP protocol	Yes; IPv4
 PROFINET IO Controller 	Yes
 PROFINET IO Device 	Yes
 SIMATIC communication 	Yes
Open IE communication	Yes; Optionally also encrypted
• Web server	Yes
Media redundancy	Yes
PROFINET IO Controller	
Services	
— PG/OP communication	Yes
— S7 routing	Yes





Yes - Isochronous mode

Yes; Requirement: IRT and isochronous mode (MRPD optional) - Direct data exchange

- IRT

Yes; MRP Automanager acc. to IEC 62439-2 Edition 2.0; MRP - MRP

Manager; MRP Client; max. number of devices in the ring: 50

Yes; Requirement: IRT - MRPD

Yes; per user program - PROFlenergy

- Prioritized startup Yes; Max. 32 PROFINET devices

512; In total, up to 1 000 distributed I/O devices can be connected - Number of connectable IO Devices, max.

512

8

via AS-i, PROFIBUS or PROFINET

64 - Of which IO devices with IRT, max.

- Number of connectable IO Devices for RT,

max.

512 - of which in line, max.

- Number of IO Devices that can be simultaneously activated/deactivated, max.

- Number of IO Devices per tool, max.

- Updating times

8; in total across all interfaces

The minimum value of the update time also depends on

communication share set for PROFINET IO, on the number of IO

devices, and on the quantity of configured user data

Update time for IRT

— for send cycle of 125 µs 125 µs — for send cycle of 187.5 µs 187.5 µs

250 µs to 4 ms — for send cycle of 250 µs

— for send cycle of 500 µs 500 µs to 8 ms 1 ms to 16 ms - for send cycle of 1 ms

2 ms to 32 ms - for send cycle of 2 ms 4 ms to 64 ms - for send cycle of 4 ms

Update time = set "odd" send clock (any multiple of 125 µs: 375 - With IRT and parameterization of "odd" μ s, 625 μ s ... 3 875 μ s)

send cycles

Update time for RT

250 µs to 128 ms — for send cycle of 250 µs 500 µs to 256 ms — for send cycle of 500 µs 1 ms to 512 ms - for send cycle of 1 ms 2 ms to 512 ms - for send cycle of 2 ms

- for send cycle of 4 ms 4 ms to 512 ms

PROFINET IO Device

Services

Yes - PG/OP communication

Yes — S7 routing Nο - Isochronous mode

Yes; Minimum send cycle of 250 µs - IRT

— MRP Yes; MRP Automanager acc. to IEC 62439-2 Edition 2.0; MRP

Manager; MRP Client; max. number of devices in the ring: 50

— MRPD Yes; Requirement: IRT

— PROFlenergy Yes; per user program

— Shared device— Number of IO Controllers with shared4

device, max.

Asset management record
 Yes; per user program

2. Interface

Interface types

• RJ 45 (Ethernet) Yes; X2

• Number of ports 1

• integrated switch No

Protocols

• IP protocol Yes; IPv4

PROFINET IO ControllerPROFINET IO DeviceYes

• SIMATIC communication Yes

Open IE communication
 Yes; Optionally also encrypted

Web serverMedia redundancyNo

PROFINET IO Controller

Services

— PG/OP communication Yes

— S7 routing Yes

— Isochronous mode
No

— Direct data exchange
No

— IRT No

— MRP No

— PROFlenergy Yes; per user program

— Prioritized startup No

— Number of connectable IO Devices, max. 128; In total, up to 1 000 distributed I/O devices can be connected

via AS-i, PROFIBUS or PROFINET

- Number of connectable IO Devices for RT,

max.

- MRPD

— of which in line, max.

— Number of IO Devices that can be simultaneously activated/deactivated, max.

- Number of IO Devices per tool, max.

128

No

8; in total across all interfaces

8

— Updating times	The minimum value of the update time also depends on communication share set for PROFINET IO, on the number of IO devices, and on the quantity of configured user data
Update time for RT	
— for send cycle of 1 ms	1 ms to 512 ms
PROFINET IO Device	
Services	
— PG/OP communication	Yes
— S7 routing	Yes
— Isochronous mode	No
— IRT	No
— MRP	No
— MRPD	No
— PROFlenergy	Yes; per user program
 Prioritized startup 	No
— Shared device	Yes
 Number of IO Controllers with shared 	4
device, max.	
 Asset management record 	Yes; per user program
3. Interface	
Interface types	
• RJ 45 (Ethernet)	Yes; X3
Number of ports	1; C/C++ Runtime can also be reached via this port
• integrated switch	No
Protocols	
• IP protocol	Yes; IPv4
 PROFINET IO Controller 	No
PROFINET IO Device	No
 SIMATIC communication 	Yes
 Open IE communication 	Yes
Web server	Yes
4. Interface	
Interface types	
● RS 485	Yes; X4
Number of ports	1
Protocols	
PROFIBUS DP master	Yes
PROFIBUS DP slave	No
SIMATIC communication	Yes
Interface types	
RJ 45 (Ethernet)	



• 100 Mbps	Yes
• 1000 Mbps	Yes; Only possible at the X3 interface of the CPU 1518
 Autonegotiation 	Yes
 Autocrossing 	Yes
 Industrial Ethernet status LED 	Yes
RS 485	
 Transmission rate, max. 	12 Mbit/s

Transmission rate, max.	12 Mbit/s
Protocols	
Number of connections	
Number of connections, max.	384; via integrated interfaces of the CPU and connected CPs / CMs
 Number of connections reserved for ES/HMI/web 	10
 Number of connections via integrated interfaces 	320
 Number of S7 routing paths 	64; in total, only 16 S7-Routing connections are supported via PROFIBUS
Redundancy mode	
H-Sync forwarding	Yes
Media redundancy	
 Switchover time on line break, typ. 	200 ms; For MRP, bumpless for MRPD
 Number of stations in the ring, max. 	50
SIMATIC communication	
S7 communication, as server	Yes
 S7 communication, as client 	Yes
 User data per job, max. 	See online help (S7 communication, user data size)
Open IE communication	
• TCP/IP	Yes
— Data length, max.	64 kbyte
 several passive connections per port, supported 	Yes
• ISO-on-TCP (RFC1006)	Yes
— Data length, max.	64 kbyte
• UDP	Yes
— Data length, max.	2 kbyte; 1 472 bytes for UDP broadcast
— UDP multicast	Yes; Max. 5 multicast circuits
• DHCP	No
• SNMP	Yes
• DCP	Yes
• LLDP	Yes
Web server	
• HTTP	Yes; Standard and user pages



• HTTPS	Yes; Standard and user pages
PROFIBUS DP master	
Number of connections, max.	48; for the integrated PROFIBUS DP interface
Services	
— PG/OP communication	Yes
— S7 routing	Yes
 Data record routing 	Yes
— Isochronous mode	Yes
— Equidistance	Yes
— Number of DP slaves	125; In total, up to 1 000 distributed I/O devices can be connected via AS-i, PROFIBUS or PROFINET
 Activation/deactivation of DP slaves 	Yes
OPC UA	
Runtime license required	Yes
OPC UA Client	Yes
 Application authentication 	Yes
— Security policies	Available security policies: None, Basic128Rsa15, Basic256Rsa15, Basic256Sha256
 User authentication 	"anonymous" or by user name & password
Number of connections, max.	40
 Number of nodes of the client interfaces, max. 	5 000
 Number of elements for one call of OPC_UA_NodeGetHandleList/OPC_UA_Rea dList/OPC_UA_WriteList, max. 	300
— Number of elements for one call of OPC_UA_NameSpaceGetIndexList, max.	20
— Number of elements for one call of OPC_UA_MethodGetHandleList, max.	100
 Number of simultaneous calls of the client 	1
instructions per connection (except OPC_UA_ReadList,OPC_UA_WriteList,OPC_UA_MethodCall), max.	
 Number of simultaneous calls of the client instructions OPC_UA_ReadList,OPC_UA_WriteList and OPC_UA_MethodCall, max. 	5
Number of registerable nodes, max.	5 000
Number of registerable method calls of OPC_UA_MethodCall, max.	100
— Number of inputs/outputs when calling OPC_UA_MethodCall, max.	20
OPC UA Server	Yes; Data access (read, write, subscribe), method call, custom address space



6ES7518-4AX00-1AC0

Ö PNAP

 Application authentication 	Yes
— Security policies	Available security policies: None, Basic128Rsa15,
	Basic256Rsa15, Basic256Sha256
— User authentication	"anonymous" or by user name & password
— Number of sessions, max.	64
 Number of accessible variables, max. 	200 000
 Number of registerable nodes, max. 	50 000
— Number of subscriptions per session, max.	20
— Sampling interval, min.	10 ms
— Publishing interval, min.	10 ms
 Number of server methods, max. 	100
 Number of inputs/outputs per server 	20
method, max.	
— Number of monitored items, max.	10 000; for 1 s sampling interval and 1 s send interval
— Number of server interfaces, max.	10; or 20, depending on type of server interface
— Number of nodes for user-defined server	30 000
interfaces, max.	

Further protocols

Isochronous mode

• Number of alarms for motion technology

• MODBUS Yes; MODBUS TCP

Equidistance	Yes
S7 message functions	
Number of login stations for message functions, max.	64
Program alarms	Yes
Number of configurable program messages, max.	10 000; Program messages are generated by the "Program_Alarm" block, ProDiag or GRAPH
Number of loadable program messages in RUN, max.	5 000
Number of simultaneously active program alarms	
 Number of program alarms 	4 000
 Number of alarms for system diagnostics 	1 000

Test commissioning functions	
Joint commission (Team Engineering)	Yes; Parallel online access possible for up to 10 engineering systems
Status block	Yes; Up to 16 simultaneously (in total across all ES clients)
Single step	No
Number of breakpoints	20
Status/control	
 Status/control variable 	Yes

160



objects

Variables	Inputs/outputs, memory bits, DBs, distributed I/Os, timers, counters
 Number of variables, max. 	
— of which status variables, max.	200; per job
— of which control variables, max.	200; per job
Forcing	
Forcing, variables	Peripheral inputs/outputs
Number of variables, max.	200
Diagnostic buffer	
• present	Yes
Number of entries, max.	3 200
of which powerfail-proof	1 000
Traces	
Number of configurable Traces	8; Up to 512 KB of data per trace are possible

Interrupts/diagnostics/status information	
Diagnostics indication LED	
RUN/STOP LED	Yes
• ERROR LED	Yes
MAINT LED	Yes
 Connection display LINK TX/RX 	Yes

Supported technology objects	
Motion Control	Yes; Note: The number of axes affects the cycle time of the PLC
	program; selection guide via the TIA Selection Tool or SIZER
 Number of available Motion Control resources 	10 240
for technology objects	
 Required Motion Control resources 	
— per speed-controlled axis	40
per positioning axis	80
— per synchronous axis	160
— per external encoder	80
— per output cam	20
— per cam track	160
— per probe	40
 Positioning axis 	
 Number of positioning axes at motion 	128
control cycle of 4 ms (typical value)	
 Number of positioning axes at motion 	128
control cycle of 8 ms (typical value)	
Controller	
PID_Compact	Yes; Universal PID controller with integrated optimization
● PID_3Step	Yes; PID controller with integrated optimization for valves
● PID-Temp	Yes; PID controller with integrated optimization for temperature



Counting and measuring				
High-speed counter	Yes			
Ambient conditions				
Ambient temperature during operation	0.00			
horizontal installation, min.	0 °C			
 horizontal installation, max. 	60 °C; Display: 50 °C, at an operating temperature of typically 50 °C, the display is switched off			
vertical installation, min.	0°C			
 vertical installation, max. 	40 °C; Display: 40 °C, at an operating temperature of typically 40 °C, the display is switched off			
Ambient temperature during storage/transportation				
• min.	-40 °C			
• max.	70 °C			
Altitude during operation relating to sea level				
Installation altitude above sea level, max.	5 000 m; Restrictions for installation altitudes > 2 000 m, see manual			
Configuration				
Programming				
Programming language				
— LAD	Yes			
— FBD	Yes			
— STL	Yes			
— SCL	Yes			
— GRAPH	Yes			
Know-how protection				
User program protection/password protection	Yes			
Copy protection	Yes			
Block protection	Yes			
Access protection				
Password for display	Yes			
Protection level: Write protection	Yes			
 Protection level: Read/write protection 	Yes			
Protection level: Complete protection	Yes			
Cycle time monitoring				
• lower limit	adjustable minimum cycle time			
• upper limit	adjustable maximum cycle time			
Open Development interfaces				
• Size of ODK SO file, max.	9.8 Mbyte			
Dimensions				
Width	175 mm			
Height	147 mm			



 Depth
 129 mm

 Weights
 2 117 g

 last modified:
 10/09/2020

