SIEMENS

Data sheet 3RT2046-1NB30



power contactor, AC-3 95 A, 45 kW / 400 V 1 NO + 1 NC, 20-33 V AC/DC 3-pole, 3 NO, Size S3 screw terminal integrated varistor

product brand name	SIRIUS
product designation	Power contactor
product type designation	3RT2
General technical data	
size of contactor	S3
product extension	
 function module for communication 	No
auxiliary switch	Yes
power loss [W] for rated value of the current at AC in hot operating state	19.8 W
• per pole	6.6 W
power loss [W] for rated value of the current without load current share typical	3.5 W
surge voltage resistance	
of main circuit rated value	8 kV
of auxiliary circuit rated value	_ 6 kV
maximum permissible voltage for safe isolation between coil and main contacts acc. to EN 60947-1	690 V
shock resistance at rectangular impulse	
• at AC	6.7 g / 5 ms, 4.0 g / 10 ms
• at DC	6.7 g / 5 ms, 4.0 g / 10 ms
shock resistance with sine pulse	
• at AC	10.6 g / 5 ms, 6.3 g / 10 ms
• at DC	10.6 g / 5 ms, 6.3 g / 10 ms
mechanical service life (switching cycles)	
of contactor typical	10 000 000
 of the contactor with added electronically optimized auxiliary switch block typical 	5 000 000
 of the contactor with added auxiliary switch block typical 	10 000 000
reference code acc. to IEC 81346-2	Q
Ambient conditions	
installation altitude at height above sea level maximum	2 000 m
ambient temperature during operation	-25 +60 °C
ambient temperature during storage	-55 +80 °C
Main circuit	
number of poles for main current circuit	3
number of NO contacts for main contacts	3

a apparating valtage at AC 2 retail value maximum	1 000 V
operating voltage at AC-3 rated value maximum	1 000 V
 operational current at AC-1 at 400 V at ambient temperature 40 °C rated value 	130 A
• at AC-1	
— up to 690 V at ambient temperature 40 °C rated value	130 A
 up to 690 V at ambient temperature 60 °C rated value 	110 A
 up to 1000 V at ambient temperature 40 °C rated value 	70 A
 up to 1000 V at ambient temperature 60 °C rated value 	60 A
• at AC-3	
— at 400 V rated value	95 A
— at 500 V rated value	95 A
— at 690 V rated value	78 A
 at AC-4 at 400 V rated value 	80 A
 at AC-5a up to 690 V rated value 	114 A
 at AC-5b up to 400 V rated value 	95 A
• at AC-6a	
 up to 230 V for current peak value n=20 rated value 	84.4 A
 up to 400 V for current peak value n=20 rated value 	84.4 A
up to 500 V for current peak value n=20 rated value	84.4 A
 up to 690 V for current peak value n=20 rated value at AC-6a 	58 A
 at AC-ba up to 230 V for current peak value n=30 rated value 	56.3 A
— up to 400 V for current peak value n=30 rated value	56.3 A
— up to 500 V for current peak value n=30 rated value	56.3 A
 up to 690 V for current peak value n=30 rated value 	56.3 A
minimum cross-section in main circuit at maximum AC-1 rated value	50 mm ²
operational current for approx. 200000 operating cycles at AC-4	
 at 400 V rated value 	42 A
at 690 V rated value	30 A
operational current	
 at 1 current path at DC-1 	
— at 24 V rated value	100 A
— at 110 V rated value	9 A
— at 220 V rated value	2 A
— at 440 V rated value	0.6 A
— at 600 V rated value	0.4 A
 with 2 current paths in series at DC-1 	
— at 24 V rated value	100 A
— at 110 V rated value	100 A
— at 220 V rated value	10 A
— at 440 V rated value	1.8 A
— at 600 V rated value	1 A
 with 3 current paths in series at DC-1 	
— at 24 V rated value	100 A
— at 110 V rated value	100 A
— at 220 V rated value	80 A
— at 440 V rated value	4.5 A



operational current • at 1 current path at DC-3 at DC-5 — at 24 V rated value — at 220 V rated value — at 220 V rated value — at 440 V rated value — at 440 V rated value — at 600 V rated value — at 110 V rated value — at 24 V rated value — at 120 V rated value — at 20 V rated value — at 600 V rated value — at 600 V rated value — at 200 V rated value — at 110 V rated value — at 100 V rated value — at 220 V rated value — at 40 V rated value — at 400 V rated value — at 55 kW — at 400 V rated value — at 400 V rated value — at 500 V rated value — at 500 V rated value — at 500 V rated value — at 600 V rated value — at 6	— at 600 V rated value	2.6 A
• at 1 current path at DC-3 at DC-5 — at 24 V rated value — at 110 V rated value — at 220 V rated value — at 440 V rated value — at 440 V rated value — at 600 V rated value — at 600 V rated value — at 110 V rated value — at 22 V rated value — at 110 V rated value — at 220 V rated value — at 24 V rated value — at 200 V rated value — at 200 V rated value — at 2600 V rated value — at 220 V rated value — at 200 V rated value — at 200 V rated value — at 600 V rated value — at 500 V		
- at 110 V rated value		40 A
- at 220 V rated value - at 440 V rated value - at 600 V rated value • with 2 current paths in series at DC-3 at DC-5 - at 24 V rated value - at 110 V rated value - at 220 V rated value - at 220 V rated value - at 440 V rated value - at 460 V rated value - at 460 V rated value - at 460 V rated value - at 410 V rated value - at 410 V rated value - at 410 V rated value - at 220 V rated value - at 110 V rated value - at 110 V rated value - at 220 V rated value - at 220 V rated value - at 440 V rated value - at 440 V rated value - at 440 V rated value - at 4600 V rated value - at 600 V rated value - at 500 V rated value - at 500 V rated value - at 400 V rated value - at 600 V rated v		
- at 440 V rated value - at 600 V rated value - at 220 V rated value - at 440 V rated value - at 440 V rated value - at 600 V rated value - at 600 V rated value - at 220 V rated value - at 24 V rated value - at 110 V rated value - at 110 V rated value - at 120 V rated value - at 220 V rated value - at 440 V rated value - at 356 A - at 440 V rated value - at 600 V rated value - at 600 V rated value - at 500 V rated value - at 690 V rot current peak value n=20 rated value - up to 500 V for current peak value n=20 rated value - up to 500 V for current peak value n=20 rated value - up to 500 V for current peak value n=20 rated value - up to 500 V for current peak value n=20 rated value - up to 500 V for current peak value n=20 rated value - up to 500 V for current peak value n=30 rated value - up to 500 V for current peak value n=30 rated value - up to 500 V for current peak value n=30 rated value - up to 500 V for current peak value n=30 rated value - up to 500 V for current peak value n=30 rated value - up to 500 V for current peak value n=30 rated value - up to 500 V for current peak value n=30 rated value - up to 500 V for current peak value n=30 rated value - up to 500 V for current peak value n=30 rated value - up to 500 V for current peak value n=30 rated value - up to 500 V for current peak value n=30 rated value - up to 500 V for current peak value n=30 rated value - up to 500 V for current peak value n=30 rated value - up to 500 V for current peak value n=30 rated value - up to 500 V for current peak value n=30 rated value - up to 500 V for current peak value n=30 rated value - up to 500 V for current peak value n=30 rated value - up to 500 V f		
 at 1600 V rated value with 2 current paths in series at DC-3 at DC-5 at 24 V rated value at 110 V rated value at 220 V rated value at 440 V rated value at 440 V rated value at 600 V rated value at 600 V rated value at 600 V rated value at 7 A at 24 V rated value ou 16 A with 3 current paths in series at DC-3 at DC-5 at 24 V rated value at 100 A at 110 V rated value at 220 V rated value 35 A at 400 V rated value 0.8 A at 600 V rated value at AC-3 at AC-2 at 400 V rated value at AC-3 at 300 V rated value at 500 V rated value at 500 V rated value at 500 V rated value at 600 V rated value at 60		
with 2 current paths in series at DC-3 at DC-5 — at 24 V rated value — at 110 V rated value — at 220 V rated value — at 600 V rated value — at 600 V rated value — at 600 V rated value — at 110 V rated value — at 120 V rated value — at 1600 V rated value — at 600 V rated value — at 400 V rated value — at 500 V rated value — at 500 V rated value — at 690 V for current peak value n=20 rated value — at 690 V rocurrent peak value n=30 rated value — at 690 V for current peak value n=30 rated value — at 690 V for current peak value n=30 rated value — at 690 V for current peak value n=30 rated value — at 690 V for current peak value n=30 rated value — at 690 V for current peak value n=30 rated value — at 690 V for current peak value n=30 rated value — at 690 V for current peak value n=30 rated value — at 690 V for current peak value n=30 rated value — at 690 V for current peak value n=30 rated value — at 690 V for current peak value n=30 rated value — at 690 V for current peak value n=30 rated value — at 690 V for current peak value n=60 rated valu		
- at 24 V rated value - at 110 V rated value - at 220 V rated value - at 220 V rated value - at 440 V rated value - at 600 V rated value - at 600 V rated value - at 110 V rated value - at 110 V rated value - at 110 V rated value - at 220 V rated value - at 230 V rated value - at 440 V rated value - at 600 V rated value - at 600 V rated value - at 600 V rated value - at 400 V rated value - at 400 V rated value - at 400 V rated value - at 500 V rated value - at 500 V rated value - at 690 V rated value		
- at 110 V rated value - at 220 V rated value - at 600 V rated value - at 600 V rated value - at 600 V rated value - at 110 V rated value - at 220 V rated value - at 220 V rated value - at 600 V rated value - at 400 V rated value - at 400 V rated value - at 400 V rated value - at 690 V rated value	·	100 A
- at 220 V rated value - at 600 V rated value - at 600 V rated value - at 124 V rated value - at 220 V rated value - at 220 V rated value - at 220 V rated value - at 600 V rated value - at 100 V rated value - at 690 V rated value - at 100 V rated value - at 200 V ror current peak value n=20 rated value - at 100 V rated value - at 200 V ror current peak value n=20 rated value - at 200 V for current peak value n=20 rated value - at 100 V rated value - at 200 V for current peak value n=20 rated value - at 100 V rated value -		
- at 440 V rated value - at 600 V rated value with 3 current paths in series at DC-3 at DC-5 - at 24 V rated value - at 110 V rated value - at 220 V rated value - at 440 V rated value - at 440 V rated value - at 600 V rated value - at 400 V rated value - at 220 V rated value - at 400 V rated value - at 600 V rated value - at 600 V rated value - at 500 V rated value - at 500 V rated value - at 600 V rated value - 22 kW - at 600 V rated value - 22 kW - at 600 V rated value - 22 kW - at 600 V rated value - 27.4 kW operating apparent power at AC-6a - up to 230 V for current peak value n=20 rated value - up to 600 V for current peak value n=20 rated value - up to 600 V for current peak value n=20 rated value - up to 600 V for current peak value n=30 rated value - up to 500 V for current peak value n=30 rated value - up to 500 V for current peak value n=30 rated value - up to 500 V for current peak value n=30 rated value - up to 500 V for current peak value n=30 rated value - up to 500 V for current peak value n=30 rated value - up to 500 V for current peak value n=30 rated value - up to 500 V for current peak value n=30 rated value - up to 500 V for current peak value n=30 rated value - up to 500 V for current peak value n=30 rated value - up to 500 V for current peak value n=30 rated value - up to 500 V for current peak value n=30 rated value - up to 500 V for current peak value n=30 rated value - up to 500 V for current peak value n=30 rated value - up to 500 V for current peak value n=30 rated value - up to 500 V for current peak value n=30 rated value - up to 500 V for current peak value n=30 rated value - up to 500 V for current peak value n=30 rated value - up to 500 V for current peak value n=30 rated value - up to 500 V for current peak value n=30 rated value - up to 400 V for current peak value n=30 ra		
- at 600 V rated value - at 24 V rated value - at 110 V rated value - at 220 V rated value - at 220 V rated value - at 600 V rated value - at 500 V rated value - at 500 V rated value - at 600 V rated value - 22 kW - 22 kW - 27.4 kW - 22 kW - 24 kW - 24 kW - 25 kW - 26 kW - 27.4 kW - 27.4 kW - 28 kV-A - 38 kV-A - 38 kV-A - 39 kV-A - 39 kV-A - 39 kV-A - 39 kV-A - 30 kV-A -		
with 3 current paths in series at DC-3 at DC-5 — at 24 V rated value — at 110 V rated value — at 220 V rated value — at 440 V rated value — at 460 V rated value — 35 A — at 600 V rated value — 30.8 A — at 600 V rated value — 30.8 A — at 600 V rated value — 45 kW at AC-3 — at 230 V rated value — 30 V rated value — 45 kW — at 400 V rated value — 45 kW — at 500 V rated value — 30 V rated value — 55 kW — 36 kW — 36 kW — 36 kW — 37 kW operating power for approx. 200000 operating cycles at AC-4 at 400 V rated value — 30 V rated value — 30 V roted value — 30 V roted value — 30 KW operating apparent power at AC-8a — up to 230 V for current peak value n=20 rated value — up to 400 V for current peak value n=20 rated value — up to 690 V for current peak value n=20 rated value — up to 500 V for current peak value n=30 rated value — up to 500 V for curre		
- at 24 V rated value - at 1100 V rated value - at 220 V rated value - at 220 V rated value - at 440 V rated value - at 600 V rated value - at 230 V rated value - at 440 V rated value - at 500 V rated value - at 690 V rated value		
- at 110 V rated value - at 220 V rated value - at 600 V rated value - at 230 V rated value - at 230 V rated value - at 400 V rated value - at 500 V rated value - at 690 V rated value	·	100 A
- at 220 V rated value - at 440 V rated value 0.8 A 0.8 A 0.9 A 0.35 A operating power • at AC-2 at 400 V rated value • at AC-3 - at 230 V rated value - at 400 V rated value • at AC-3 - at 230 V rated value - at 400 V rated value - at 500 V rated value - at 690 V rated value - at 690 V rated value • at 690 V rated value • at 40 V rated value • at 40 V rated value • at 40 V rated value • at 400 V rated value • up to 230 V for current peak value n=20 rated value • up to 500 V for current peak value n=20 rated value • up to 500 V for current peak value n=20 rated value • up to 690 V for current peak value n=20 rated value • up to 500 V for current peak value n=20 rated value • up to 500 V for current peak value n=30 rated value • up to 500 V for current peak value n=30 rated value • up to 500 V for current peak value n=30 rated value • up to 500 V for current peak value n=30 rated value • up to 500 V for current peak value n=30 rated value • up to 500 V for current peak value n=30 rated value • up to 500 V for current peak value n=30 rated value • up to 500 V for current peak value n=30 rated value • up to 500 V for current peak value n=30 rated value • up to 500 V for current peak value n=30 rated value • up to 500 V for surrent peak value n=30 rated value • up to 500 V for surrent peak value n=30 rated value • up to 500 V for surrent peak value n=30 rated value • up to 500 V for surrent peak value n=30 rated value • up to 500 V for surrent peak value n=30 rated value • up to 500 V for surrent peak value n=30 rated value • up to 500 V for surrent peak value n=30 rated value • up to 500 V for surrent peak value n=30 rated value • up to 500 V for surrent peak value n=30 rated value • up to 500 V for surrent peak value n=30 rated value • up to 500 V for surrent peak value n=30 rated value • up to 690 V for surrent peak value n=30 rated value • up to 690 V for surrent peak value n=30 rated value • up to 690 V for surrent p		
- at 440 V rated value - at 600 V rated value operating power • at AC-2 at 400 V rated value • at AC-3 - at 230 V rated value - at 400 V rated value - at 400 V rated value - at 500 V rated value - at 500 V rated value - at 500 V rated value - at 690 V rated value - at 600		
operating power • at AC-2 at 400 V rated value • at AC-3 — at 230 V rated value — at 400 V rated value — at 400 V rated value — at 400 V rated value — at 690 V rated value — at 690 V rated value • at 400 V rated value — at 690 V rated value • at 400 V roc current peak value n=20 rated value • up to 230 V for current peak value n=20 rated value • up to 500 V for current peak value n=20 rated value • up to 500 V for current peak value n=20 rated value • up to 500 V for current peak value n=30 rated value • up to 500 V for current peak value n=30 rated value • up to 690 V for current peak value n=30 rated value • up to 500 V for current peak value n=30 rated value • up to 500 V for current peak value n=30 rated value • up to 500 V for current peak value n=30 rated value • up to 500 V for current peak value n=30 rated value • up to 500 V for current peak value n=30 rated value • up to 500 V for current peak value n=30 rated value • up to 500 V for current peak value n=30 rated value • up to 500 V for current peak value n=30 rated value • up to 500 V for current peak value n=30 rated value • up to 690 V for current peak value n=30 rated value • up to 690 V for current peak value n=30 rated value • up to 690 V for current peak value n=30 rated value • up to 690 V for current peak value n=30 rated value • up to 690 V for current peak value n=30 rated value • up to 690 V for current peak value n=30 rated value • up to 690 V for current peak value n=30 rated value • up to 690 V for current peak value n=30 rated value • up to 690 V for current peak value n=30 rated value • up to 690 V for current peak value n=30 rated value • 1725 A; Use minimum cross-section acc. to AC-1 rated value 1729 A; Use minimum cross-section acc. to AC-1 rated value 1720 A; Use minimum cross-section acc. to AC-1 rated		
operating power at AC-2 at 400 V rated value at AC-3 — at 230 V rated value — at 400 V rated value — at 500 V rated value — at 690 V rated value — at 400 V rated value — at 400 V rated value — at 690 V rated value — 22 kW — at 400 V rated value — 22 kW — at 690 V rated value — 22 kW — at 690 V rated value — 22 kW — at 690 V rated value — 22 kW — at 690 V rated value — at 600 V rated value — at 690 V rated v		
at AC-2 at 400 V rated value at AC-3 — at 230 V rated value — at 400 V rated value — at 500 V rated value — at 500 V rated value — at 690 V rated value at 400 V rated val		
at AC-3 — at 230 V rated value — at 400 V rated value — at 500 V rated value — at 690 V rated value — at 690 V rated value — at 690 V rated value at AC-4 at 400 V rated value at 690 V rated value at 690 V rated value 22 kW 27.4 kW operating apparent power at AC-6a up to 230 V for current peak value n=20 rated value up to 400 V for current peak value n=20 rated value up to 500 V for current peak value n=20 rated value up to 690 V for current peak value n=20 rated value up to 230 V for current peak value n=30 rated value up to 500 V for current peak value n=30 rated value up to 400 V for current peak value n=30 rated value up to 690 V for current peak value n=30 rated value up to 690 V for current peak value n=30 rated value in the withstand current in cold operating state up to 40 °C ilimited to 1 s switching at zero current maximum ilimited to 50 s switching at zero current maximum ilimited to 10 s switching at zero current maximum ilimited to 60 s switching at zero current maximum ilimited to 60 s switching at zero current maximum ilimited to 60 s switching at zero current maximum ilimited to 60 s switching at zero current maximum ilimited to 60 s switching at zero current maximum ilimited to 60 s switching at zero current maximum ilimited to 60 s switching at zero current maximum ilimited to 60 s switching at zero current maximum ilimited to 60 s switching at zero current maximum ilimited to 60 s switching at zero current maximum ilimited to 60 s switching at zero current maximum ilimited to 60 s switching at zero current maximum ilimited to 60 s switching at zero current maximum ilimited to 60 s switching at zero current maximum ilimited to 60 s switching at zero current maximum ilimited to 60 s switching at zero current maximum ilimited to 60 s switching at zero current maximum ilimited to 60 s switching at zero current maximum ilimited to 60 s switching at zero current maximum		45 kW
- at 230 V rated value - at 400 V rated value - at 500 V rated value - at 690 V rated value - at 690 V rated value operating power for approx. 200000 operating cycles at AC-4 • at 400 V rated value • at 690 V rated value • up to 400 V for current peak value n=20 rated value • up to 500 V for current peak value n=20 rated value • up to 500 V for current peak value n=20 rated value • up to 690 V for current peak value n=20 rated value • up to 500 V for current peak value n=20 rated value • up to 690 V for current peak value n=30 rated value • up to 500 V for current peak value n=30 rated value • up to 500 V for current peak value n=30 rated value • up to 500 V for current peak value n=30 rated value • up to 690 V for current peak value n=30 rated value • up to 690 V for current peak value n=30 rated value • up to 690 V for current peak value n=30 rated value • up to 690 V for current peak value n=30 rated value • up to 690 V for current peak value n=30 rated value • up to 690 V for current peak value n=30 rated value • up to 690 V for current peak value n=30 rated value • up to 690 V for current peak value n=30 rated value • up to 690 V for current peak value n=30 rated value • up to 690 V for current peak value n=30 rated value • up to 690 V for current peak value n=30 rated value • up to 690 V for current peak value n=30 rated value • up to 690 V for current peak value n=30 rated value • up to 690 V for current peak value n=30 rated value • limited to 10 s switching at zero current maximum • limited to 10 s switching at zero current maximum • limited to 10 s switching at zero current maximum • limited to 60 s switching at zero current maximum • limited to 60 s switching at zero current maximum • limited to 60 s switching at zero current maximum • limited to 60 s switching at zero current maximum • limited to 60 s switching at zero current maximum		
- at 400 V rated value - at 500 V rated value - at 690 V rated value Operating power for approx. 200000 operating cycles at AC-4 • at 400 V rated value • at 690 V rated value • at 690 V rated value • at 690 V rated value • at 690 V rated value • at 690 V rated value • at 690 V rated value • up to 230 V for current peak value n=20 rated value • up to 500 V for current peak value n=20 rated value • up to 690 V for current peak value n=20 rated value • up to 690 V for current peak value n=30 rated value • up to 400 V for current peak value n=30 rated value • up to 500 V for current peak value n=30 rated value • up to 500 V for current peak value n=30 rated value • up to 500 V for current peak value n=30 rated value • up to 690 V for current peak value n=30 rated value • up to 690 V for current peak value n=30 rated value • up to 500 V for current peak value n=30 rated value • up to 500 V for current peak value n=30 rated value • up to 500 V for current peak value n=30 rated value • up to 500 V for current peak value n=30 rated value • up to 500 V for current peak value n=30 rated value • up to 500 V for current peak value n=30 rated value • up to 500 V for current peak value n=30 rated value • up to 500 V for current peak value n=30 rated value • up to 500 V for current peak value n=30 rated value • 1725 A; Use minimum cross-section acc. to AC-1 rated value • 186 A; Use minimum cross-section acc. to AC-1 rated value • 186 A; Use minimum cross-section acc. to AC-1 rated value • 186 A; Use minimum cross-section acc. to AC-1 rated value		22 kW
- at 500 V rated value - at 690 V rated value operating power for approx. 200000 operating cycles at AC-4 • at 400 V rated value • at 690 V rated value • at 690 V rated value operating apparent power at AC-6a • up to 230 V for current peak value n=20 rated value • up to 500 V for current peak value n=20 rated value • up to 690 V for current peak value n=20 rated value • up to 400 V for current peak value n=20 rated value • up to 500 V for current peak value n=20 rated value • up to 500 V for current peak value n=30 rated value • up to 400 V for current peak value n=30 rated value • up to 500 V for current peak value n=30 rated value • up to 500 V for current peak value n=30 rated value • up to 690 V for current peak value n=30 rated value • up to 690 V for current peak value n=30 rated value • up to 690 V for current peak value n=30 rated value • up to 690 V for current peak value n=30 rated value • up to 690 V for current peak value n=30 rated value • up to 500 V for current peak value n=30 rated value • limited to 1 s switching at zero current maximum • limited to 5 s switching at zero current maximum • limited to 30 s switching at zero current maximum • limited to 60 s switching at zero current maximum • limited to 60 s switching at zero current maximum • limited to 60 s switching at zero current maximum • limited to 60 s switching at zero current maximum • limited to 60 s switching at zero current maximum • limited to 60 s switching at zero current maximum • limited to 60 s switching at zero current maximum		
operating power for approx. 200000 operating cycles at AC-4 • at 400 V rated value • at 690 V rated value • up to 230 V for current peak value n=20 rated value • up to 500 V for current peak value n=20 rated value • up to 500 V for current peak value n=20 rated value • up to 690 V for current peak value n=20 rated value • up to 230 V for current peak value n=30 rated value • up to 500 V for current peak value n=30 rated value • up to 500 V for current peak value n=30 rated value • up to 690 V for current peak value n=30 rated value • up to 690 V for current peak value n=30 rated value • up to 690 V for current peak value n=30 rated value • up to 690 V for current peak value n=30 rated value • up to 690 V for current peak value n=30 rated value • up to 690 V for current peak value n=30 rated value • limited to 1 s switching at zero current maximum • limited to 1 s switching at zero current maximum • limited to 10 s switching at zero current maximum • limited to 60 s switching at zero current maximum • limited to 60 s switching at zero current maximum • limited to 60 s switching at zero current maximum • limited to 60 s switching at zero current maximum • limited to 60 s switching at zero current maximum • limited to 60 s switching at zero current maximum • limited to 60 s switching at zero current maximum • limited to 60 s switching at zero current maximum • limited to 60 s switching at zero current maximum • limited to 60 s switching at zero current maximum		
operating power for approx. 200000 operating cycles at AC-4 • at 400 V rated value • at 690 V rated value • at 690 V rated value • up to 230 V for current peak value n=20 rated value • up to 500 V for current peak value n=20 rated value • up to 690 V for current peak value n=20 rated value • up to 690 V for current peak value n=20 rated value • up to 690 V for current peak value n=30 rated value • up to 500 V for current peak value n=30 rated value • up to 500 V for current peak value n=30 rated value • up to 500 V for current peak value n=30 rated value • up to 690 V for current peak value n=30 rated value • up to 690 V for current peak value n=30 rated value • up to 690 V for current peak value n=30 rated value • limited to 1 s switching at zero current maximum • limited to 10 s switching at zero current maximum • limited to 30 s switching at zero current maximum • limited to 60 s switching at zero current maximum • limited to 60 s switching at zero current maximum • limited to 60 s switching at zero current maximum • limited to 60 s switching at zero current maximum • limited to 60 s switching at zero current maximum • limited to 60 s switching at zero current maximum • limited to 60 s switching at zero current maximum • limited to 60 s switching at zero current maximum • limited to 60 s switching at zero current maximum • limited to 60 s switching at zero current maximum • limited to 60 s switching at zero current maximum		
at AC-4 • at 400 V rated value • at 690 V rated value 27.4 kW operating apparent power at AC-6a • up to 230 V for current peak value n=20 rated value • up to 690 V for current peak value n=20 rated value • up to 690 V for current peak value n=20 rated value • up to 230 V for current peak value n=20 rated value • up to 230 V for current peak value n=30 rated value • up to 400 V for current peak value n=30 rated value • up to 500 V for current peak value n=30 rated value • up to 500 V for current peak value n=30 rated value • up to 690 V for current peak value n=30 rated value • up to 690 V for current peak value n=30 rated value • up to 690 V for current peak value n=30 rated value • up to 690 V for current peak value n=30 rated value • up to 690 V for current peak value n=30 rated value • up to 690 V for current peak value n=30 rated value • up to 690 V for current peak value n=30 rated value • up to 690 V for current peak value n=30 rated value • 1 725 A; Use minimum cross-section acc. to AC-1 rated value • limited to 1 s switching at zero current maximum • limited to 10 s switching at zero current maximum • limited to 30 s switching at zero current maximum • limited to 60 s switching at zero current maximum • limited to 60 s switching at zero current maximum • limited to 60 s switching at zero current maximum • limited to 60 s switching at zero current maximum • limited to 60 s switching at zero current maximum • limited to 60 s switching at zero current maximum • limited to 60 s switching at zero current maximum • limited to 60 s switching at zero current maximum • limited to 60 s switching at zero current maximum • limited to 60 s switching at zero current maximum • limited to 60 s switching at zero current maximum		
operating apparent power at AC-6a oup to 230 V for current peak value n=20 rated value oup to 400 V for current peak value n=20 rated value oup to 500 V for current peak value n=20 rated value oup to 690 V for current peak value n=20 rated value operating apparent power at AC-6a oup to 230 V for current peak value n=30 rated value operating apparent power at AC-6a oup to 400 V for current peak value n=30 rated value oup to 500 V for current peak value n=30 rated value oup to 500 V for current peak value n=30 rated value oup to 690 V for current peak value n=30 rated value oup to 690 V for current peak value n=30 rated value oup to 690 V for current peak value n=30 rated value oup to 690 V for current peak value n=30 rated value oup to 690 V for current peak value n=30 rated value oup to 690 V for current peak value n=30 rated value oup to 690 V for current peak value n=30 rated value oup to 690 V for current peak value n=30 rated value oup to 690 V for current peak value n=30 rated value oup to 690 V for current peak value n=30 rated value oup to 500 V for current peak value n=30 rated value oup to 690 V for current peak value n=30 rated value oup to 690 V for current peak value n=30 rated value oup to 690 V for current peak value n=30 rated value oup to 690 V for current peak value n=30 rated value oup to 690 V for current peak value n=30 rated value oup to 690 V for current peak value n=30 rated value oup to 690 V for current peak value n=30 rated value oup to 690 V for current peak value n=30 rated value oup to 690 V for current peak value n=30 rated value oup to 690 V for current peak value n=30 rated value oup to 690 V for current peak value n=30 rated value oup to 690 V for current peak value n=30 rated value oup to 690 V for current peak value n=30 rated value oup to 690 V for current peak value n=30 rated value oup to 690 V for current peak value n=30 rated		
operating apparent power at AC-6a • up to 230 V for current peak value n=20 rated value • up to 400 V for current peak value n=20 rated value • up to 500 V for current peak value n=20 rated value • up to 690 V for current peak value n=20 rated value • up to 230 V for current peak value n=30 rated value • up to 400 V for current peak value n=30 rated value • up to 500 V for current peak value n=30 rated value • up to 690 V for current peak value n=30 rated value • up to 690 V for current peak value n=30 rated value • up to 690 V for current peak value n=30 rated value • up to 690 V for current peak value n=30 rated value • limited to 1 s switching at zero current maximum • limited to 1 s switching at zero current maximum • limited to 10 s switching at zero current maximum • limited to 30 s switching at zero current maximum • limited to 60 s switching at zero current maximum • limited to 60 s switching at zero current maximum • limited to 60 s switching at zero current maximum • limited to 60 s switching at zero current maximum • limited to 60 s switching at zero current maximum • limited to 60 s switching at zero current maximum • limited to 60 s switching at zero current maximum • limited to 60 s switching at zero current maximum • limited to 60 s switching at zero current maximum • limited to 60 s switching at zero current maximum • limited to 60 s switching at zero current maximum • limited to 60 s switching at zero current maximum • limited to 60 s switching at zero current maximum • limited to 60 s switching at zero current maximum	at 400 V rated value	22 kW
 up to 230 V for current peak value n=20 rated value up to 400 V for current peak value n=20 rated value up to 500 V for current peak value n=20 rated value up to 690 V for current peak value n=20 rated value up to 230 V for current peak value n=30 rated value up to 230 V for current peak value n=30 rated value up to 400 V for current peak value n=30 rated value up to 500 V for current peak value n=30 rated value up to 690 V for current peak value n=30 rated value up to 690 V for current peak value n=30 rated value tax kv·A tax k	at 690 V rated value	27.4 kW
 up to 400 V for current peak value n=20 rated value up to 500 V for current peak value n=20 rated value up to 690 V for current peak value n=20 rated value operating apparent power at AC-6a up to 230 V for current peak value n=30 rated value up to 400 V for current peak value n=30 rated value up to 500 V for current peak value n=30 rated value up to 690 V for current peak value n=30 rated value up to 690 V for current peak value n=30 rated value short-time withstand current in cold operating state up to 40 °C limited to 1 s switching at zero current maximum limited to 5 s switching at zero current maximum limited to 10 s switching at zero current maximum limited to 30 s switching at zero current maximum limited to 30 s switching at zero current maximum limited to 60 s switching at zero current maximum limited to 60 s switching at zero current maximum limited to 60 s switching at zero current maximum limited to 60 s switching at zero current maximum limited to 60 s switching at zero current maximum limited to 60 s switching at zero current maximum limited to 60 s switching at zero current maximum limited to 60 s switching at zero current maximum limited to 60 s switching at zero current maximum limited to 60 s switching at zero current maximum limited to 60 s switching at zero current maximum limited to 60 s switching frequency 	operating apparent power at AC-6a	
 up to 500 V for current peak value n=20 rated value up to 690 V for current peak value n=20 rated value operating apparent power at AC-6a up to 230 V for current peak value n=30 rated value up to 400 V for current peak value n=30 rated value up to 500 V for current peak value n=30 rated value up to 690 V for current peak value n=30 rated value up to 690 V for current peak value n=30 rated value short-time withstand current in cold operating state up to 40 °C limited to 1 s switching at zero current maximum limited to 5 s switching at zero current maximum limited to 10 s switching at zero current maximum limited to 30 s switching at zero current maximum limited to 60 s switching at zero current maximum limited to 60 s switching at zero current maximum limited to 60 s switching at zero current maximum limited to 60 s switching at zero current maximum limited to 60 s switching at zero current maximum limited to 60 s switching at zero current maximum limited to 60 s switching at zero current maximum limited to 60 s switching at zero current maximum limited to 60 s switching at zero current maximum limited to 60 s switching at zero current maximum limited to 60 s switching at zero current maximum limited to 60 s switching at zero current maximum limited to 60 s switching at zero current maximum limited to 60 s switching at zero current maximum limited to 60 s switching at zero current maximum 	• up to 230 V for current peak value n=20 rated value	33 kV·A
up to 690 V for current peak value n=20 rated value operating apparent power at AC-6a up to 230 V for current peak value n=30 rated value up to 400 V for current peak value n=30 rated value up to 500 V for current peak value n=30 rated value up to 690 V for current peak value n=30 rated value up to 690 V for current peak value n=30 rated value short-time withstand current in cold operating state up to 40 °C elimited to 1 s switching at zero current maximum elimited to 10 s switching at zero current maximum elimited to 30 s switching at zero current maximum elimited to 60 s switching at zero current maximum elimited to 60 s switching at zero current maximum elimited to 60 s switching at zero current maximum elimited to 60 s switching at zero current maximum elimited to 60 s switching at zero current maximum elimited to 60 s switching at zero current maximum elimited to 60 s switching at zero current maximum elimited to 60 s switching at zero current maximum elimited to 60 s switching at zero current maximum elimited to 60 s switching at zero current maximum elimited to 60 s switching at zero current maximum elimited to 60 s switching at zero current maximum elimited to 60 s switching at zero current maximum elimited to 60 s switching at zero current maximum	• up to 400 V for current peak value n=20 rated value	58 kV·A
 operating apparent power at AC-6a up to 230 V for current peak value n=30 rated value up to 400 V for current peak value n=30 rated value up to 500 V for current peak value n=30 rated value up to 690 V for current peak value n=30 rated value short-time withstand current in cold operating state up to 40 °C limited to 1 s switching at zero current maximum limited to 5 s switching at zero current maximum limited to 10 s switching at zero current maximum limited to 30 s switching at zero current maximum limited to 60 s switching at zero current maximum limited to 60 s switching at zero current maximum limited to 60 s switching at zero current maximum limited to 60 s switching at zero current maximum limited to 60 s switching at zero current maximum limited to 60 s switching at zero current maximum limited to 60 s switching at zero current maximum limited to 60 s switching at zero current maximum limited to 60 s switching at zero current maximum limited to 60 s switching at zero current maximum limited to 60 s switching at zero current maximum limited to 60 s switching at zero current maximum limited to 60 s switching at zero current maximum limited to 60 s switching at zero current maximum limited to 60 s switching at zero current maximum 	• up to 500 V for current peak value n=20 rated value	73 kV·A
 up to 230 V for current peak value n=30 rated value up to 400 V for current peak value n=30 rated value up to 500 V for current peak value n=30 rated value up to 690 V for current peak value n=30 rated value short-time withstand current in cold operating state up to 40 °C limited to 1 s switching at zero current maximum limited to 5 s switching at zero current maximum limited to 10 s switching at zero current maximum limited to 30 s switching at zero current maximum limited to 60 s switching at zero current maximum limited to 60 s switching at zero current maximum limited to 60 s switching at zero current maximum limited to 60 s switching at zero current maximum limited to 60 s switching at zero current maximum limited to 60 s switching at zero current maximum limited to 60 s switching at zero current maximum limited to 60 s switching at zero current maximum limited to 60 s switching at zero current maximum limited to 60 s switching at zero current maximum limited to 60 s switching at zero current maximum limited to 60 s switching at zero current maximum limited to 60 s switching at zero current maximum limited to 60 s switching at zero current maximum limited to 60 s switching at zero current maximum limited to 60 s switching at zero current maximum limited to 60 s switching at zero current maximum limited to 60 s switching at zero current maximum 	• up to 690 V for current peak value n=20 rated value	69 kV·A
 up to 400 V for current peak value n=30 rated value up to 500 V for current peak value n=30 rated value up to 690 V for current peak value n=30 rated value short-time withstand current in cold operating state up to 40 °C limited to 1 s switching at zero current maximum limited to 5 s switching at zero current maximum limited to 10 s switching at zero current maximum limited to 30 s switching at zero current maximum limited to 60 s switching at zero current maximum limited to 60 s switching at zero current maximum limited to 60 s switching at zero current maximum limited to 60 s switching at zero current maximum limited to 60 s switching at zero current maximum limited to 60 s switching at zero current maximum limited to 60 s switching at zero current maximum limited to 60 s switching at zero current maximum limited to 60 s switching at zero current maximum limited to 60 s switching at zero current maximum limited to 60 s switching at zero current maximum limited to 60 s switching at zero current maximum limited to 60 s switching at zero current maximum limited to 60 s switching at zero current maximum limited to 60 s switching at zero current maximum 	operating apparent power at AC-6a	
 up to 500 V for current peak value n=30 rated value up to 690 V for current peak value n=30 rated value short-time withstand current in cold operating state up to 40 °C limited to 1 s switching at zero current maximum limited to 5 s switching at zero current maximum limited to 10 s switching at zero current maximum limited to 30 s switching at zero current maximum limited to 60 s switching at zero current maximum limited to 60 s switching at zero current maximum limited to 60 s switching at zero current maximum limited to 60 s switching at zero current maximum limited to 60 s switching at zero current maximum limited to 60 s switching frequency 	• up to 230 V for current peak value n=30 rated value	22.4 kV·A
 up to 690 V for current peak value n=30 rated value short-time withstand current in cold operating state up to 40 °C limited to 1 s switching at zero current maximum limited to 5 s switching at zero current maximum limited to 10 s switching at zero current maximum limited to 30 s switching at zero current maximum limited to 60 s switching at zero current maximum limited to 60 s switching at zero current maximum limited to 60 s switching at zero current maximum limited to 60 s switching at zero current maximum limited to 60 s switching frequency 	• up to 400 V for current peak value n=30 rated value	39 kV·A
short-time withstand current in cold operating state up to 40 °C • limited to 1 s switching at zero current maximum • limited to 5 s switching at zero current maximum • limited to 10 s switching at zero current maximum • limited to 30 s switching at zero current maximum • limited to 60 s switching at zero current maximum • limited to 60 s switching at zero current maximum • limited to 60 s switching at zero current maximum • limited to 60 s switching at zero current maximum • limited to 60 s switching at zero current maximum • limited to 60 s switching at zero current maximum • limited to 60 s switching at zero current maximum • limited to 60 s switching at zero current maximum • limited to 60 s switching at zero current maximum	• up to 500 V for current peak value n=30 rated value	48.7 kV·A
up to 40 °C • limited to 1 s switching at zero current maximum • limited to 5 s switching at zero current maximum • limited to 10 s switching at zero current maximum • limited to 30 s switching at zero current maximum • limited to 60 s switching at zero current maximum • limited to 60 s switching at zero current maximum • limited to 60 s switching at zero current maximum no-load switching frequency 1 725 A; Use minimum cross-section acc. to AC-1 rated value 946 A; Use minimum cross-section acc. to AC-1 rated value 486 A; Use minimum cross-section acc. to AC-1 rated value	• up to 690 V for current peak value n=30 rated value	67.3 kV·A
 limited to 1 s switching at zero current maximum limited to 5 s switching at zero current maximum limited to 10 s switching at zero current maximum limited to 30 s switching at zero current maximum limited to 60 s switching at zero current maximum limited to 60 s switching at zero current maximum limited to 60 s switching at zero current maximum limited to 60 s switching at zero current maximum limited to 30 s switching at zero current maximum limited to 60 s switching at zero current maximum limited to 60 s switching at zero current maximum limited to 30 s switching at zero current maximum limited to 30 s switching at zero current maximum limited to 30 s switching at zero current maximum limited to 5 s switching at zero current maximum limited to 10 s switching at zero current maximum limited to 30 s switching at zero current maximum limited to 30 s switching at zero current maximum limited to 30 s switching at zero current maximum limited to 30 s switching at zero current maximum limited to 30 s switching at zero current maximum limited to 30 s switching at zero current maximum 		
 limited to 5 s switching at zero current maximum limited to 10 s switching at zero current maximum limited to 30 s switching at zero current maximum limited to 60 s switching at zero current maximum limited to 60 s switching at zero current maximum limited to 60 s switching at zero current maximum limited to 60 s switching at zero current maximum limited to 60 s switching at zero current maximum limited to 60 s switching at zero current maximum limited to 60 s switching at zero current maximum limited to 60 s switching at zero current maximum limited to 30 s switching at zero current maximum limited to 30 s switching at zero current maximum limited to 30 s switching at zero current maximum limited to 30 s switching at zero current maximum limited to 30 s switching at zero current maximum limited to 30 s switching at zero current maximum limited to 30 s switching at zero current maximum limited to 30 s switching at zero current maximum limited to 30 s switching at zero current maximum limited to 60 s switching at zero current maximum 		4.705.4.11
 limited to 10 s switching at zero current maximum limited to 30 s switching at zero current maximum limited to 60 s switching at zero current maximum limited to 60 s switching at zero current maximum no-load switching frequency 946 A; Use minimum cross-section acc. to AC-1 rated value 486 A; Use minimum cross-section acc. to AC-1 rated value 	-	
 limited to 30 s switching at zero current maximum limited to 60 s switching at zero current maximum no-load switching frequency 610 A; Use minimum cross-section acc. to AC-1 rated value 486 A; Use minimum cross-section acc. to AC-1 rated value 	-	
• limited to 60 s switching at zero current maximum 486 A; Use minimum cross-section acc. to AC-1 rated value no-load switching frequency	-	
no-load switching frequency	-	
	-	486 A; Use minimum cross-section acc. to AC-1 rated value
		4.000.4/b
• at AC 1 000 1/h		
• at DC 1 000 1/h		1 000 1/h
operating frequency		000 4 %
• at AC-1 maximum 900 1/h		
• at AC-2 maximum 350 1/h		
• at AC-3 maximum 850 1/h		
• at AC-4 maximum 250 1/h		Z5U 1/N
Control circuit/ Control		
type of voltage of the control supply voltage AC/DC		AC/DC
control supply voltage at AC	control supply voltage at AC	



 at 50 Hz rated value 	
	20 33 V
at 60 Hz rated value	20 33 V
control supply voltage at DC	
rated value	20 33 V
operating range factor control supply voltage rated value of magnet coil at DC	
initial value	0.8
full-scale value	1.1
operating range factor control supply voltage rated value of magnet coil at AC	
● at 50 Hz	0.8 1.1
● at 60 Hz	0.8 1.1
design of the surge suppressor	with varistor
inrush current peak	6.5 A
duration of inrush current peak	50 μs
locked-rotor current mean value	3.2 A
locked-rotor current peak	6.5 A
duration of locked-rotor current	150 ms
holding current mean value	75 mA
apparent pick-up power of magnet coil at AC	
• at 50 Hz	151 V·A
• at 60 Hz	151 V·A
apparent holding power of magnet coil at AC	
• at 50 Hz	3.5 V·A
● at 60 Hz	3.5 V·A
closing power of magnet coil at DC	76 W
holding power of magnet coil at DC	2.7 W
closing delay	
• at DC	50 70 ms
opening delay	
	20
at DC	38 57 ms
	38 57 ms 10 20 ms
arcing time	
arcing time control version of the switch operating mechanism	10 20 ms
arcing time	10 20 ms
arcing time control version of the switch operating mechanism Auxiliary circuit number of NC contacts for auxiliary contacts	10 20 ms Standard A1 - A2
arcing time control version of the switch operating mechanism Auxiliary circuit number of NC contacts for auxiliary contacts instantaneous contact number of NO contacts for auxiliary contacts	10 20 ms Standard A1 - A2
arcing time control version of the switch operating mechanism Auxiliary circuit number of NC contacts for auxiliary contacts instantaneous contact number of NO contacts for auxiliary contacts instantaneous contact	10 20 ms Standard A1 - A2 1
arcing time control version of the switch operating mechanism Auxiliary circuit number of NC contacts for auxiliary contacts instantaneous contact number of NO contacts for auxiliary contacts instantaneous contact operational current at AC-12 maximum	10 20 ms Standard A1 - A2 1
arcing time control version of the switch operating mechanism Auxiliary circuit number of NC contacts for auxiliary contacts instantaneous contact number of NO contacts for auxiliary contacts instantaneous contact operational current at AC-12 maximum operational current at AC-15	10 20 ms Standard A1 - A2
arcing time control version of the switch operating mechanism Auxiliary circuit number of NC contacts for auxiliary contacts instantaneous contact number of NO contacts for auxiliary contacts instantaneous contact operational current at AC-12 maximum operational current at AC-15 • at 230 V rated value	10 20 ms Standard A1 - A2 1 1 1 10 A 6 A
arcing time control version of the switch operating mechanism Auxiliary circuit number of NC contacts for auxiliary contacts instantaneous contact number of NO contacts for auxiliary contacts instantaneous contact operational current at AC-12 maximum operational current at AC-15 • at 230 V rated value • at 400 V rated value	10 20 ms Standard A1 - A2 1 1 1 10 A 6 A 3 A
arcing time control version of the switch operating mechanism Auxiliary circuit number of NC contacts for auxiliary contacts instantaneous contact number of NO contacts for auxiliary contacts instantaneous contact operational current at AC-12 maximum operational current at AC-15 • at 230 V rated value • at 400 V rated value • at 500 V rated value	10 20 ms Standard A1 - A2 1 1 1 10 A 6 A 3 A 2 A
arcing time control version of the switch operating mechanism Auxiliary circuit number of NC contacts for auxiliary contacts instantaneous contact number of NO contacts for auxiliary contacts instantaneous contact operational current at AC-12 maximum operational current at AC-15 • at 230 V rated value • at 400 V rated value • at 500 V rated value • at 690 V rated value	10 20 ms Standard A1 - A2 1 1 1 10 A 6 A 3 A 2 A
arcing time control version of the switch operating mechanism Auxiliary circuit number of NC contacts for auxiliary contacts instantaneous contact number of NO contacts for auxiliary contacts instantaneous contact operational current at AC-12 maximum operational current at AC-15 • at 230 V rated value • at 400 V rated value • at 500 V rated value • at 690 V rated value operational current at DC-12	10 20 ms Standard A1 - A2 1 1 10 A 6 A 3 A 2 A 1 A
arcing time control version of the switch operating mechanism Auxiliary circuit number of NC contacts for auxiliary contacts instantaneous contact number of NO contacts for auxiliary contacts instantaneous contact operational current at AC-12 maximum operational current at AC-15 • at 230 V rated value • at 400 V rated value • at 500 V rated value • at 690 V rated value operational current at DC-12 • at 24 V rated value	10 20 ms Standard A1 - A2 1 1 10 A 6 A 3 A 2 A 1 A
arcing time control version of the switch operating mechanism Auxiliary circuit number of NC contacts for auxiliary contacts instantaneous contact number of NO contacts for auxiliary contacts instantaneous contact operational current at AC-12 maximum operational current at AC-15 • at 230 V rated value • at 400 V rated value • at 500 V rated value • at 690 V rated value operational current at DC-12 • at 24 V rated value • at 48 V rated value	10 20 ms Standard A1 - A2 1 1 1 10 A 6 A 3 A 2 A 1 A 10 A 6 A
arcing time control version of the switch operating mechanism Auxiliary circuit number of NC contacts for auxiliary contacts instantaneous contact number of NO contacts for auxiliary contacts instantaneous contact operational current at AC-12 maximum operational current at AC-15 • at 230 V rated value • at 400 V rated value • at 500 V rated value • at 690 V rated value operational current at DC-12 • at 24 V rated value • at 48 V rated value • at 60 V rated value • at 60 V rated value	10 20 ms Standard A1 - A2 1 1 10 A 6 A 3 A 2 A 1 A 10 A 6 A 6 A
arcing time control version of the switch operating mechanism Auxiliary circuit number of NC contacts for auxiliary contacts instantaneous contact number of NO contacts for auxiliary contacts instantaneous contact operational current at AC-12 maximum operational current at AC-15 • at 230 V rated value • at 400 V rated value • at 500 V rated value • at 690 V rated value operational current at DC-12 • at 24 V rated value • at 48 V rated value • at 60 V rated value • at 60 V rated value • at 110 V rated value	10 20 ms Standard A1 - A2 1 1 10 A 6 A 3 A 2 A 1 A 10 A 6 A 6 A 3 A
arcing time control version of the switch operating mechanism Auxiliary circuit number of NC contacts for auxiliary contacts instantaneous contact number of NO contacts for auxiliary contacts instantaneous contact operational current at AC-12 maximum operational current at AC-15 • at 230 V rated value • at 400 V rated value • at 500 V rated value • at 690 V rated value operational current at DC-12 • at 24 V rated value • at 48 V rated value • at 60 V rated value • at 110 V rated value • at 110 V rated value • at 125 V rated value	10 20 ms Standard A1 - A2 1 1 10 A 6 A 3 A 2 A 1 A 10 A 6 A 6 A 6 A 6 A 6 A 6 A
arcing time control version of the switch operating mechanism Auxiliary circuit number of NC contacts for auxiliary contacts instantaneous contact number of NO contacts for auxiliary contacts instantaneous contact operational current at AC-12 maximum operational current at AC-15 • at 230 V rated value • at 400 V rated value • at 500 V rated value • at 690 V rated value operational current at DC-12 • at 24 V rated value • at 48 V rated value • at 10 V rated value • at 110 V rated value • at 125 V rated value • at 220 V rated value • at 220 V rated value • at 600 V rated value • at 600 V rated value	10 20 ms Standard A1 - A2 1 1 10 A 6 A 3 A 2 A 1 A 10 A 6 A 6 A 6 A 6 A 6 A 7 A 8 A 9 A 1 A
arcing time control version of the switch operating mechanism Auxiliary circuit number of NC contacts for auxiliary contacts instantaneous contact number of NO contacts for auxiliary contacts instantaneous contact operational current at AC-12 maximum operational current at AC-15 at 230 V rated value at 400 V rated value at 690 V rated value at 690 V rated value operational current at DC-12 at 24 V rated value at 48 V rated value at 48 V rated value at 110 V rated value at 125 V rated value at 125 V rated value at 220 V rated value at 600 V rated value	10 20 ms Standard A1 - A2 1 1 10 A 6 A 3 A 2 A 1 A 10 A 6 A 6 A 6 A 6 A 7 A 7 A 7 A 7 A 7 A 7 A 7 A 7 A 7 A 7
arcing time control version of the switch operating mechanism Auxiliary circuit number of NC contacts for auxiliary contacts instantaneous contact number of NO contacts for auxiliary contacts instantaneous contact operational current at AC-12 maximum operational current at AC-15 • at 230 V rated value • at 400 V rated value • at 500 V rated value • at 690 V rated value operational current at DC-12 • at 24 V rated value • at 48 V rated value • at 60 V rated value • at 110 V rated value • at 125 V rated value • at 220 V rated value • at 600 V rated value • at 600 V rated value • at 220 V rated value	10 20 ms Standard A1 - A2 1 1 10 A 6 A 3 A 2 A 1 A 10 A 6 A 6 A 6 A 6 A 7 A 7 A 7 A 7 A 7 A 7 A 7 A 7 A 7 A 7
arcing time control version of the switch operating mechanism Auxiliary circuit number of NC contacts for auxiliary contacts instantaneous contact number of NO contacts for auxiliary contacts instantaneous contact operational current at AC-12 maximum operational current at AC-15 • at 230 V rated value • at 400 V rated value • at 500 V rated value • at 690 V rated value operational current at DC-12 • at 24 V rated value • at 48 V rated value • at 110 V rated value • at 110 V rated value • at 125 V rated value • at 220 V rated value • at 600 V rated value • at 24 V rated value • at 24 V rated value • at 25 V rated value • at 27 V rated value • at 28 V rated value • at 29 V rated value • at 20 V rated value • at 24 V rated value • at 48 V rated value • at 48 V rated value	10 20 ms Standard A1 - A2 1 1 10 A 6 A 3 A 2 A 1 A 10 A 6 A 6 A 6 A 6 A 6 A 7 A 7 A 7 A 7 A 7 A 7 A 7 A 7 A 7 A 7
arcing time control version of the switch operating mechanism Auxiliary circuit number of NC contacts for auxiliary contacts instantaneous contact number of NO contacts for auxiliary contacts instantaneous contact operational current at AC-12 maximum operational current at AC-15 • at 230 V rated value • at 400 V rated value • at 500 V rated value • at 690 V rated value operational current at DC-12 • at 24 V rated value • at 48 V rated value • at 110 V rated value • at 125 V rated value • at 220 V rated value • at 600 V rated value • at 24 V rated value • at 24 V rated value • at 24 V rated value • at 600 V rated value	10 20 ms Standard A1 - A2 1 1 10 A 6 A 3 A 2 A 1 A 10 A 6 A 6 A 6 A 6 A 7 A 7 A 7 A 7 A 7 A 7 A 7 A 7 A 7 A 7
arcing time control version of the switch operating mechanism Auxiliary circuit number of NC contacts for auxiliary contacts instantaneous contact number of NO contacts for auxiliary contacts instantaneous contact operational current at AC-12 maximum operational current at AC-15 • at 230 V rated value • at 400 V rated value • at 500 V rated value • at 690 V rated value operational current at DC-12 • at 24 V rated value • at 48 V rated value • at 110 V rated value • at 125 V rated value • at 220 V rated value • at 220 V rated value • at 24 V rated value • at 24 V rated value • at 24 V rated value • at 600 V rated value • at 48 V rated value • at 48 V rated value • at 48 V rated value • at 60 V rated value	10 20 ms Standard A1 - A2 1 1 10 A 6 A 3 A 2 A 1 A 10 A 6 A 6 A 6 A 10 A 6 A 10 A 2 A 1 A 10 A 2 A 1 A
arcing time control version of the switch operating mechanism Auxiliary circuit number of NC contacts for auxiliary contacts instantaneous contact number of NO contacts for auxiliary contacts instantaneous contact operational current at AC-12 maximum operational current at AC-15 • at 230 V rated value • at 400 V rated value • at 500 V rated value • at 690 V rated value operational current at DC-12 • at 24 V rated value • at 48 V rated value • at 110 V rated value • at 125 V rated value • at 220 V rated value • at 600 V rated value	10 20 ms Standard A1 - A2 1 1 10 A 6 A 3 A 2 A 1 A 10 A 6 A 6 A 6 A 6 A 7 A 7 A 7 A 7 A 7 A 7 A 7 A 7 A 7 A 7



at 600 V rated value	0.1 A
contact reliability of auxiliary contacts	1 faulty switching per 100 million (17 V, 1 mA)
UL/CSA ratings	ridately officering por 100 million (17 V, 1 milly)
full-load current (FLA) for 3-phase AC motor	
at 480 V rated value	96 A
at 600 V rated value	77 A
yielded mechanical performance [hp]	
for single-phase AC motor	
— at 110/120 V rated value	10 hp
— at 230 V rated value	20 hp
• for 3-phase AC motor	
— at 200/208 V rated value	30 hp
— at 220/230 V rated value	30 hp
— at 460/480 V rated value	75 hp
— at 575/600 V rated value	75 hp
contact rating of auxiliary contacts according to UL	A600 / P600
Short-circuit protection	
design of the fuse link	
for short-circuit protection of the main circuit	
with type of coordination 1 required	gG: 250 A (690 V, 100 kA), aM: 160 A (690 V, 100 kA), BS88: 200 A
	(415 V, 80 kA)
 — with type of assignment 2 required 	gG: 160 A (690 V, 100 kA), aM: 100 A (690 V, 100 kA), BS88: 125 A (415 V, 80 kA)
 for short-circuit protection of the auxiliary switch required 	gG: 10 A (500 V, 1 kA)
Installation/ mounting/ dimensions	
mounting position	+/-180° rotation possible on vertical mounting surface; can be tilted forward and backward by +/- 22.5° on vertical mounting surface
fastening method	screw and snap-on mounting onto 35 mm standard mounting rail according to DIN EN 60715
side-by-side mounting	Yes
height	140 mm
width	70 mm
depth	152 mm
required spacing	
with side-by-side mounting	00
— forwards	20 mm
— upwards — downwards	10 mm 10 mm
— at the side	
for grounded parts	0 mm
for grounded parts — forwards	20 mm
— upwards	10 mm
— at the side	10 mm
— downwards	10 mm
for live parts	TO THILL
— forwards	20 mm
— upwards	10 mm
— downwards	10 mm
— at the side	10 mm
Connections/ Terminals	
type of electrical connection	
for main current circuit	screw-type terminals
for auxiliary and control circuit	screw-type terminals
at contactor for auxiliary contacts	Screw-type terminals
of magnet coil	Screw-type terminals
type of connectable conductor cross-sections	7,7-2
• for main contacts	
— finely stranded with core end processing	2x (2.5 35 mm²), 1x (2.5 50 mm²)



 at AWG cables for main contacts 	2x (10 1/0), 1x (10 2)
connectable conductor cross-section for main	
contacts	
• solid	2.5 16 mm²
stranded	6 70 mm ²
finely stranded with core end processing	2.5 50 mm²
connectable conductor cross-section for auxiliary contacts	
 solid or stranded 	0.5 2.5 mm ²
finely stranded with core end processing	0.5 2.5 mm ²
type of connectable conductor cross-sections	
 for auxiliary contacts 	
— solid or stranded	2x (0,5 1,5 mm²), 2x (0,75 2,5 mm²)
 finely stranded with core end processing 	2x (0.5 1.5 mm²), 2x (0.75 2.5 mm²)
at AWG cables for auxiliary contacts	2x (20 16), 2x (18 14)
 AWG number as coded connectable conductor cross section for main contacts 	10 2
 AWG number as coded connectable conductor cross section for auxiliary contacts 	20 14
Safety related data	
B10 value with high demand rate acc. to SN 31920	1 000 000
proportion of dangerous failures	
 with low demand rate acc. to SN 31920 	40 %
 with high demand rate acc. to SN 31920 	73 %
failure rate [FIT] with low demand rate acc. to SN 31920	100 FIT
product function	
 mirror contact acc. to IEC 60947-4-1 	Yes
positively driven operation acc. to IEC 60947-5-1	No
T1 value for proof test interval or service life acc. to IEC 61508	20 y
protection class IP on the front acc. to IEC 60529	IP20
touch protection on the front acc. to IEC 60529	finger-safe, for vertical contact from the front
suitability for use safety-related switching OFF	Yes
Certificates/ approvals	

ertificates/ approvais

General Product Approval









<u>KC</u>





Declaration of Conformity

Test Certificates

Marine / Shipping

Miscellaneous



Special Test Certificate Type Test
Certificates/Test
Report





Marine / Shipping









Confirmation

other

Confirmation

Railway



Further information

Information- and Downloadcenter (Catalogs, Brochures,...)

https://www.siemens.com/ic10

Industry Mall (Online ordering system)

https://mall.industry.siemens.com/mall/en/en/Catalog/product?mlfb=3RT2046-1NB30

Cax online generator

 $\underline{http://support.automation.siemens.com/WW/CAXorder/default.aspx?lang=en\&mlfb=3RT2046-1NB30}$

Service&Support (Manuals, Certificates, Characteristics, FAQs,...)

https://support.industry.siemens.com/cs/ww/en/ps/3RT2046-1NB30

Image database (product images, 2D dimension drawings, 3D models, device circuit diagrams, EPLAN macros, ...)

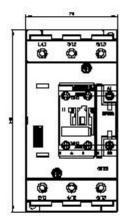
http://www.automation.siemens.com/bilddb/cax_de.aspx?mlfb=3RT2046-1NB30&lang=en

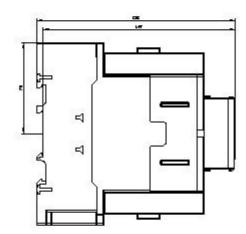
Characteristic: Tripping characteristics, I2t, Let-through current


https://support.industry.siemens.com/cs/ww/en/ps/3RT2046-1NB30/char

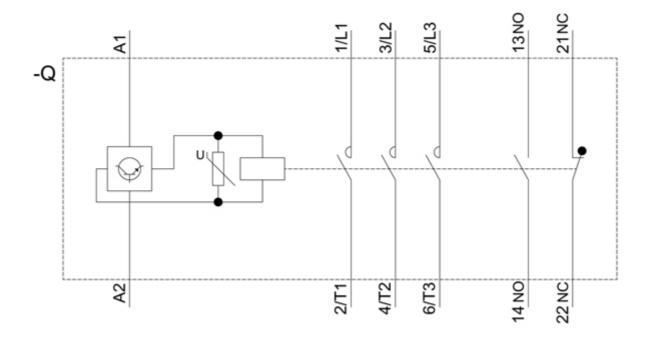
Further characteristics (e.g. electrical endurance, switching frequency)

http://www.automation.siemens.com/bilddb/index.aspx?view=Search&mlfb=3RT2046-1NB30&objecttype=14&gridview=view1









last modified: 12/15/2020 🖸