SIEMENS

Data sheet 3RH1921-1CA10



front-side auxiliary switch, 1 NO contact, screw terminal, for contactors 3RT1

General technical data	
product brand name	SIRIUS
suitability for use	Contactor relay and power contactor
protection class IP on the front	IP20
ambient temperature	
 during storage 	-55 +80 °C
during operation	-25 +60 °C
mechanical service life (switching cycles) typical	10 000 000
electrical endurance (switching cycles) at AC-15 at 230 V typical	200 000
contact reliability of auxiliary contacts	1 faulty switching per 100 million (17 V, 1 mA)
insulation voltage with degree of pollution 3 at AC rated value	690 V
surge voltage resistance rated value	6 kV
Auxiliary circuit	
number of NC contacts for auxiliary contacts	
instantaneous contact	0
number of NO contacts for auxiliary contacts	
instantaneous contact	1
operational current of auxiliary contacts at AC-12	
● at 24 V	10 A
● at 230 V	10 A
• maximum	10 A
operational current	
 of auxiliary contacts 	
— at AC-14	
— at 125 V	6 A
— at 250 V	6 A
— at AC-15	
— at 24 V	6 A
— at 230 V	6 A
— at 400 V	3 A
at AC-15 at 690 V rated value	1 A
operational current	
of auxiliary contacts at DC-12	40.4
— at 24 V	10 A
— at 110 V	3 A
— at 220 V	1 A

 with 2 current paths in series at DC-12 		
— at 24 V rated value	10 A	
— at 60 V rated value	10 A	
— at 110 V rated value	4 A	
— at 220 V rated value	2 A	
— at 440 V rated value	1.3 A	
— at 600 V rated value	0.65 A	
 with 3 current paths in series at DC-12 		
— at 24 V rated value	10 A	
— at 60 V rated value	10 A	
— at 110 V rated value	10 A	
— at 220 V rated value	3.6 A	
— at 440 V rated value	2.5 A	
— at 600 V rated value	1.8 A	
operational current	1.0 A	
of auxiliary contacts at DC-13		
	6 A	
— at 24 V		
— at 60 V	2 A	
— at 110 V	1 A	
— at 220 V	0.3 A	
• with 2 current paths in series at DC-13	40.4	
— at 24 V rated value	10 A	
— at 60 V rated value	3.5 A	
— at 110 V rated value	1.3 A	
— at 220 V rated value	0.9 A	
— at 440 V rated value	0.2 A	
— at 600 V rated value	0.1 A	
 with 3 current paths in series at DC-13 		
— at 24 V rated value	10 A	
— at 60 V rated value	4.7 A	
— at 110 V rated value	3 A	
— at 220 V rated value	1.2 A	
— at 440 V rated value	0.5 A	
— at 600 V rated value	0.26 A	
Installation/ mounting/ dimensions		
fastening method	snap-on mounting	
width	10 mm	
height	38 mm	
depth	51 mm	
Connections/ Terminals		
type of electrical connection for auxiliary and control	screw-type terminals	
circuit		
type of connectable conductor cross-sections		
 for auxiliary contacts 		
— finely stranded		
 — with core end processing 	2x (0.5 1.5 mm²), 2x (0.75 2.5 mm²)	
at AWG cables for auxiliary contacts	2x (20 16), 2x (18 14)	
Safety related data		
product function mirror contact acc. to IEC 60947-4-1	Yes	
note product function positively driven energtion acc. to	with 3RT1	
product function positively driven operation acc. to IEC 60947-5-1	NO	
Certificates/ approvals		
General Product Approval		Functional Safety/Safety of Machinery











Type Examination Certificate

Declaration of Conformity

Test Certificates

Shipping Approval



Miscellaneous

Type Test Certificates/Test Report Special Test Certificate





Shipping Approval



Confirmation

other

Type Test Certificates/Test Report

Railway

Special Test Certificate

Railway

Special Test Certificate

Further information

Information- and Downloadcenter (Catalogs, Brochures,...)

https://www.siemens.com/ic10

Industry Mall (Online ordering system)

https://mall.industry.siemens.com/mall/en/en/Catalog/product?mlfb=3RH1921-1CA10

Cax online generator

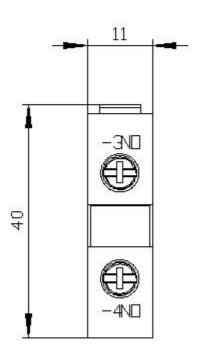
http://support.automation.siemens.com/WW/CAXorder/default.aspx?lang=en&mlfb=3RH1921-1CA10

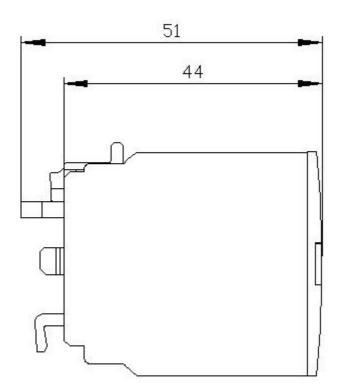
Service&Support (Manuals, Certificates, Characteristics, FAQs,...)

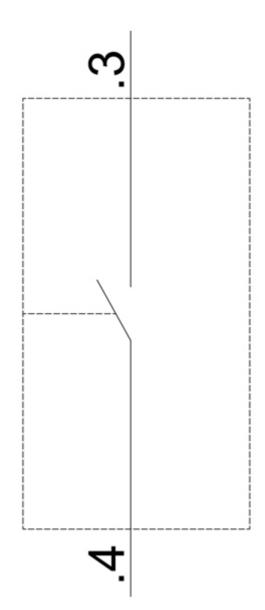
https://support.industry.siemens.com/cs/ww/en/ps/3RH1921-1CA10

Image database (product images, 2D dimension drawings, 3D models, device circuit diagrams, EPLAN macros, ...) http://www.automation.siemens.com/bilddb/cax_de.aspx?mlfb=3RH1921-1CA10&lang=en









last modified: 5/15/2020 🖸