SIEMENS

Data sheet



circuit breaker 3VM1 IEC frame 250 breaking capacity class N Icu=25kA @ 415V 3-pole, line protection TM220, ATFM, In=250A overload protection Ir=175A...250A short-circuit protection Ii=10 x In nut keeper kit

Model		
product brand name	SENTRON	
product designation	Molded case circuit breaker	
Product version	Line protection	
design of the overcurrent release	TM220	
protection function of the overcurrent release	Ц	
number of poles	3	
General technical data		
rated insulation voltage Ui	800 V	
Max. rated operational voltage Ue with AC 50/60Hz	500 V	
Max. rated operational voltage Ue with DC	500 V	
operating voltage / at AC / rated value	690 V	
power loss [W] / maximum	57 W	
Active power loss / for rated value of the current / at AC / in hot operating state / per pole	19 W	
mechanical service life (switching cycles) / typical	15 000	
Electrical endurance (switching cycles) / at AC-1 / at 380/415 V 50/60 Hz	6 000	
Neutral conductors / upgradeable/retrofittable	No	
ground-fault monitoring version	Without	
product function		
 communication function 	No	
other measurement function	No	
Net Weight	1.587 kg	
Current		
operational current		
● at 40 °C	250 A	
● at 45 °C	250 A	
● at 50 °C	250 A	
● at 55 °C	243.3 A	
● at 60 °C	236.5 A	
● at 65 °C	229.8 A	
● at 70 °C	223 A	
Switching capacity according to IEC 60947		
switching capacity class of the circuit breaker	N	
breaking capacity maximum short-circuit current (Icu)		
• at 240 V	36 kA	
● at 415 V	25 kA	
● at 440 V	16 kA	
• at 500 V	7 kA	

breaking capacity operating short-circuit current (Ics)		
• at 240 V	27 kA	
● at 415 V	18 kA	
• at 440 V	12 kA	
● at 500 V	5 kA	
short-circuit current making capacity (Icm)		
● at 240 V	76 kA	
● at 415 V	53 kA	
• at 440 V	32 kA	
● at 500 V	12 kA	
design of short-circuit protection	For switching capacity values in DC power systems, Molded Case Circuit Breaker Manual; link available u Support in the last chapter	
Adjustable parameters		
Adjustable response value current / li max.	2 500 A	
Ground fault protection / tripping switchable / I2t=ON/OFF	No	
Mechanical Design		
height [in]	6.22 in	
Height	158 mm	
width [in]	4.13 in	
Width	105 mm	
depth [in]	2.76 in	
depth	70 mm	
Connections		
arrangement of electrical connectors / for main current circuit	Front connection	
design of the surface / of the connections / on the top of the switch (N, 1, 3, 5)	Silver	
design of the surface / of the connections / on the bottom of the switch (N, 2, 4, 6)	Silver	
Auxiliary circuit		
product component		
undervoltage release	No	
voltage trigger	No	
trip indicator	No	
number of CO contacts / for auxiliary contacts	0	
Accessories		
product extension / optional / motor drive	No	
Environmental conditions		
protection class IP / on the front	IP40	
ambient temperature	11 10	
during operation / minimum	-25 °C	
during operation / maximum during operation / maximum	70 °C	
during operation? maximum during storage / minimum	-40 °C	
during storage / maximum	80 °C	
Certificates		
	0	
reference code / according to IEC 81346-2 General Product Approval	Q Declaration of Conformity	Test Certificates
Confirmation Miscellaneous	-	Miscellaneous
	EG-Konf.	

other

Miscellaneous



Information- and Downloadcenter (Catalogs, Brochures,...)

http://www.siemens.com/lowvoltage/catalogs

Industry Mall (Online ordering system)

https://mall.industry.siemens.com/mall/en/en/Catalog/product?mlfb=3VM1225-3EE32-0AA0

Service&Support (Manuals, Certificates, Characteristics, FAQs,...)

https://support.industry.siemens.com/cs/ww/en/ps/3VM1225-3EE32-0AA0

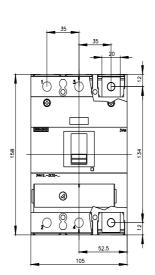
Image database (product images, 2D dimension drawings, 3D models, device circuit diagrams, ...) http://www.automation.siemens.com/bilddb/cax_en.aspx?mlfb=3VM1225-3EE32-0AA0

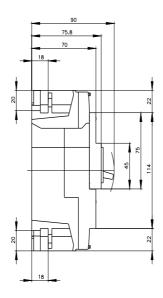
CAx-Online-Generator

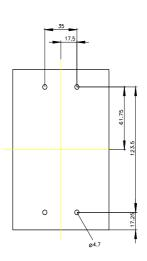
http://www.siemens.com/cax

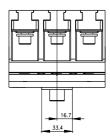
Tender specifications

http://www.siemens.com/specifications









last modified:

6/3/2022

7/4/2022

