SIEMENS

Data sheet

withdrawable circuit breaker with guide frame 3-pole, size iii, IEC In=5000A to 690V, AC50/60Hz Icu=100kA at 500V rear connection horizontal

Model	to 690V, AC50/60HZ Icu=100kA at 500V rear connection norizontal	
product brand name	SENTRON	
product designation	ACB	
design of the product	IEC 60947-2	
design of the actuating element	Pushbutton	
type of the driving mechanism	Manual operating mechanism with mechanical closing	
type of the driving mechanism / motor drive	No	
design of the overcurrent release	ETU27B	
General technical data		
number of poles	3	
size of the circuit-breaker	3	
utilization category	В	
circuit-breaker / Design	3WL1	
Voltage		
Rated insulation voltage Ui	1 000 V	
insulation voltage / rated value	1 000 V	
operating voltage		
• at AC / at 50/60 Hz / rated value	690 V	
Protection class		
protection class IP	IP20	
protection class IP / on the front	IP20	
protection function of the overcurrent release	LSING	
Dissipation		
power loss [W]		
• for rated value of the current / at AC / in hot	350 W	
operating state / per pole		
• maximum	1 050 W	
Current		
continuous current / rated value / maximum	5 000 A	
continuous current / rated value	5 000 A	
adjustable current response value current		
• of instantaneous short-circuit trip unit / initial value	50 000 A	
 of instantaneous short-circuit trip unit / full-scale 	50 000 A	
value		
Main circuit		
operating frequency		
• 1 / rated value	50 Hz	
2 / rated value	60 Hz	
operational current		
• at 40 °C / rated value	5 000 A	
• at 50 °C / rated value	5 000 A	
• at 55 °C / rated value	5 000 A	
• at 60 °C / rated value	5 000 A	
• at 65 °C / rated value	5 000 A	
at 70 °C / rated value	5 000 A	
Auxiliary circuit		
number of NC contacts / for auxiliary contacts	2	
number of NO contacts / for auxiliary contacts	2	

Suitability		
suitability for use	Plant / motor protection	
Product details		
product component		
trip indicator	Yes	
 voltage trigger 	No	
 undervoltage release 	No	
design of the auxiliary switch	2 NO + 2 NC	
product extension / optional / motor drive	Yes	
Product function		
product function		
 grounding protection 	Yes	
 phase failure detection 	Yes	
Display and operation		
display version	without display	
Short circuit		
breaking capacity operating short-circuit current (lcs)		
at 415 V / rated value	100 kA	
at 500 V / rated value	100 kA	
at 690 V / rated value	85 kA	
breaking capacity maximum short-circuit current (Icu)		
at 415 V / rated value	100 kA	
at 500 V / rated value	100 kA	
at 690 V / rated value	85 kA	
Connections		
arrangement of electrical connectors / for main current circuit	Main connection rear side horizontal	
type of electrical connection / for main current circuit	busbar connection	
Mechanical Design		
height	466.5 mm	
width	704 mm	
depth	456 mm	
fastening method	drawer unit	
Environmental conditions		
ambient temperature / during operation		
• minimum	-20 °C	
maximum	70 °C	
ambient temperature / during storage		
• minimum	-40 °C	
• maximum	70 °C	
Certificates		
reference code		
• acc. to DIN EN 61346-2	Q	
• acc. to IEC 81346-2	Q	
Further information		

Industry Mall (Online ordering system)

https://mall.industry.siemens.com/mall/en/en/Catalog/product?mlfb=3WL1350-4DG36-1AA2

Service&Support (Manuals, Certificates, Characteristics, FAQs,...)

https://support.industry.siemens.com/cs/ww/en/ps/3WL1350-4DG36-1AA2

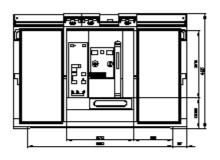
Image database (product images, 2D dimension drawings, 3D models, device circuit diagrams, ...)

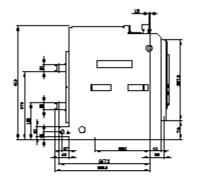
http://www.automation.siemens.com/bilddb/cax_en.aspx?mlfb=3WL1350-4DG36-1AA2

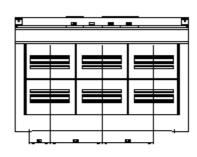
Tender specifications

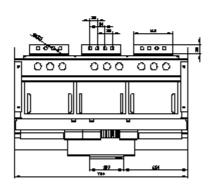
http://www.siemens.com/specifications

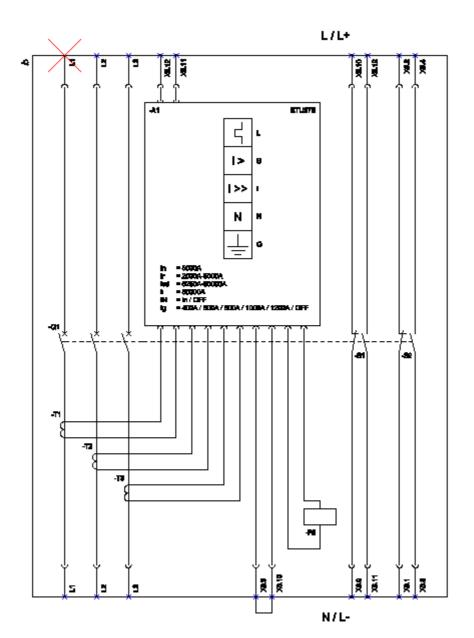












- L (Long Pine Delay / Oberlastachutz): 2 (Abert Time Delay / Entrachlussachutz, intricitversigert): I (Destastastastas / Gartachlussachutz, unversögert): Y (Destasl Probabilist / Ventrallatherachutz): C (Grund Fuelt Protection / Entschlussachutz): TS (Maglatch for trip unit / Analbussayust): SL St (Maglatch / Bilisachalter):

3/12/2020 🖸 last modified: