SIEMENS

Data sheet

fixed-mounted circuit breaker 3-pole, size II, IEC In=4000A to 690V, AC50/60Hz Icu=80kA at 500V rear connection vertical

Model	
product brand name	SENTRON
product designation	ACB
design of the product	IEC 60947-2
design of the actuating element	Pushbutton
type of the driving mechanism	Manual operating mechanism with mechanical closing
type of the driving mechanism / motor drive	No
design of the overcurrent release	ETU25B
General technical data	
number of poles	3
size of the circuit-breaker	2
utilization category	В
circuit-breaker / Design	3WL1
Voltage	
Rated insulation voltage Ui	1 000 V
insulation voltage / rated value	1 000 V
operating voltage	
at AC / at 50/60 Hz / rated value	690 V
Protection class	
protection class IP	IP20
protection class IP / on the front	IP20
protection function of the overcurrent release	LSI
Dissipation	
power loss [W]	
for rated value of the current / at AC / in hot operating state / per pole	250 W
• maximum	750 W
Current	
continuous current / rated value / maximum	4 000 A
continuous current / rated value	4 000 A
adjustable current response value current	
of the current-dependent overload release / full- scale value	4 000 A
 of instantaneous short-circuit trip unit / initial value 	50 000 A
 of instantaneous short-circuit trip unit / full-scale value 	50 000 A
Main circuit	
operating frequency	
• 1 / rated value	50 Hz
• 2 / rated value	60 Hz
operational current	
 at 40 °C / rated value 	4 000 A
 at 50 °C / rated value 	3 950 A
 at 55 °C / rated value 	3 950 A
 at 60 °C / rated value 	3 810 A
 at 65 °C / rated value 	3 810 A
 at 70 °C / rated value 	3 600 A
Auxiliary circuit	

number of NC contacts / for auxiliary contacts	2
number of NO contacts / for auxiliary contacts	2
Suitability	
suitability for use	Plant / motor protection
Adjustable parameters	
adjustable current response value current / of the current- dependent overload release / initial value	1 600 A
Product details	
product component	
trip indicator	Yes
 voltage trigger 	No
undervoltage release	No
design of the auxiliary switch	2 NO + 2 NC
product extension / optional / motor drive	Yes
Product function	
product function	
 grounding protection 	No
 phase failure detection 	Yes
Display and operation	
display version	without display
Short circuit	
breaking capacity operating short-circuit current (Ics)	
at 415 V / rated value	80 kA
at 500 V / rated value	80 kA
at 690 V / rated value	75 kA
breaking capacity maximum short-circuit current (Icu)	
at 415 V / rated value	80 kA
at 500 V / rated value	80 kA
at 690 V / rated value	75 kA
Connections	
arrangement of electrical connectors / for main current circuit	Main terminal on the rear vertical
type of electrical connection / for main current circuit	busbar connection
Mechanical Design	
height	440.5 mm
width	460 mm
depth	419 mm
fastening method	fixed mounting
Environmental conditions	
ambient temperature / during operation	
• minimum	-20 °C
• maximum	70 °C
ambient temperature / during storage	
• minimum	-40 °C
• maximum	70 °C
Certificates	
reference code	
• acc. to DIN EN 61346-2	Q
• acc. to IEC 81346-2	Q
Further information	

Industry Mall (Online ordering system)

https://mall.industry.siemens.com/mall/en/en/Catalog/product?mlfb=3WL1240-3CB31-1AA2

Service&Support (Manuals, Certificates, Characteristics, FAQs,...)

https://support.industry.siemens.com/cs/ww/en/ps/3WL1240-3CB31-1AA2

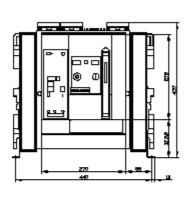
Image database (product images, 2D dimension drawings, 3D models, device circuit diagrams, ...)

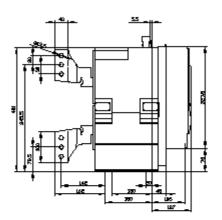
http://www.automation.siemens.com/bilddb/cax_en.aspx?mlfb=3WL1240-3CB31-1AA2

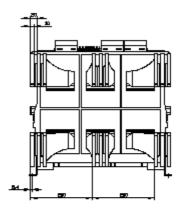
Tender specifications

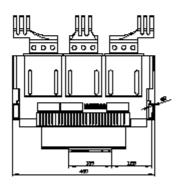
http://www.siemens.com/specifications

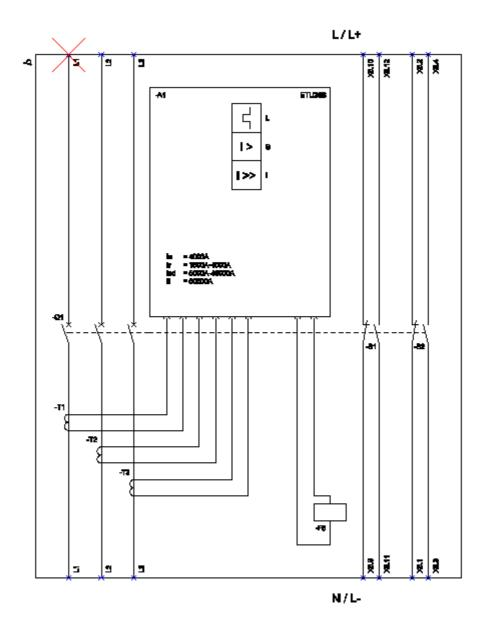












L (Long Time Delay / Oberlastschuts); S (Moort Time Delay / Enrachlussschuts, burschiversügert); I (Instantanaous / Enrachlussachuts, uncersügert); FS (Englatch für trip unit / Amaldesungmet); 81 - 88 (Auxiliary switch / Hilfsechalter);

last modified: 3/20/2020 **©**