SIEMENS

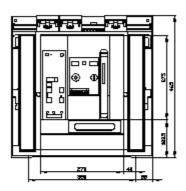
Data sheet

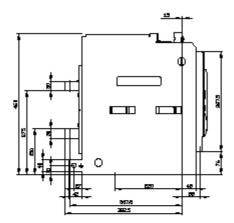
3WL1232-2DG36-1AA2

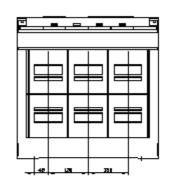
| | withdrawable circuit breaker with guide frame 3-pole, size II, IEC In=3200A to 690V, AC50/60Hz Icu=66kA at 500V rear connection horizontal |
|--|--|
| Model | |
| product brand name | SENTRON |
| product designation | ACB |
| design of the product | IEC 60947-2 |
| design of the actuating element | Pushbutton |
| type of the driving mechanism | Manual operating mechanism with mechanical closing |
| type of the driving mechanism / motor drive | No |
| design of the overcurrent release | ETU27B |
| General technical data | |
| number of poles | 3 |
| size of the circuit-breaker | 2 |
| utilization category | В |
| circuit-breaker / Design | 3WL1 |
| Voltage | |
| Rated insulation voltage Ui | 1 000 V |
| insulation voltage / rated value | 1 000 V |
| operating voltage | |
| at AC / at 50/60 Hz / rated value | 690 V |
| Protection class | |
| protection class IP | IP20 |
| protection class IP / on the front | IP20 |
| protection function of the overcurrent release | LSING |
| Dissipation | |
| power loss [W] | |
| for rated value of the current / at AC / in hot operating state / per pole | 236.7 W |
| • maximum | 710 W |
| Current | |
| continuous current / rated value / maximum | 3 200 A |
| continuous current / rated value | 3 200 A |
| adjustable current response value current | |
| of the current-dependent overload release / full- scale value | 3 200 A |
| of instantaneous short-circuit trip unit / initial value | 50 000 A |
| of instantaneous short-circuit trip unit / full-scale value | 50 000 A |
| Main circuit | |
| operating frequency | |
| • 1 / rated value | 50 Hz |
| • 2 / rated value | 60 Hz |
| operational current | |
| • at 40 °C / rated value | 3 200 A |
| • at 50 °C / rated value | 3 200 A |
| • at 55 °C / rated value | 3 200 A |
| • at 60 °C / rated value | 3 020 A |
| • at 65 °C / rated value | 3 020 A |
| • at 70 °C / rated value | 2 870 A |
| Auxiliary circuit | |

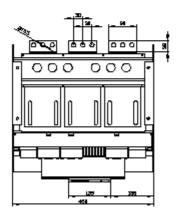
| | _ |
|--|--|
| number of NC contacts / for auxiliary contacts | 2 |
| number of NO contacts / for auxiliary contacts | 2 |
| Suitability | |
| suitability for use | Plant / motor protection |
| Adjustable parameters | · |
| adjustable current response value current / of the current- dependent overload release / initial value | 1 280 A |
| Product details | |
| product component | |
| trip indicator | Yes |
| voltage trigger | No |
| undervoltage release | No |
| design of the auxiliary switch | 2 NO + 2 NC |
| product extension / optional / motor drive | Yes |
| Product function | |
| product function | |
| grounding protection | Yes |
| phase failure detection | Yes |
| Display and operation | |
| display version | without display |
| | without display |
| Short circuit | |
| breaking capacity operating short-circuit current (Ics) | 0014 |
| at 415 V / rated value | 66 kA |
| at 500 V / rated value | 66 kA |
| at 690 V / rated value | 50 kA |
| breaking capacity maximum short-circuit current (Icu) | 00 kA |
| at 415 V / rated value | 66 kA |
| at 500 V / rated value at 690 V / rated value | 66 kA 50 kA |
| | 50 KA |
| Connections | Main connection room aide herimentel |
| arrangement of electrical connectors / for main current circuit | Main connection rear side horizontal |
| type of electrical connection / for main current circuit | busbar connection |
| Mechanical Design | |
| height | 465.5 mm |
| width | 460 mm |
| depth | 456 mm |
| fastening method | drawer unit |
| Environmental conditions | |
| ambient temperature / during operation | |
| • minimum | -20 °C |
| • maximum | 70 °C |
| ambient temperature / during storage | |
| • minimum | -40 °C |
| • maximum | 70 °C |
| Certificates | |
| reference code | |
| • acc. to DIN EN 61346-2 | Q |
| • acc. to IEC 81346-2 | Q |
| Further information | |
| Industry Mall (Online ordering system) https://mall.industry.siemens.com/mall/en/en/Catalog/produc | ct?mlfb=3WL1232-2DG36-1AA2 |
| Service&Support (Manuals, Certificates, Characteristics, FAQs,) https://support.industry.siemens.com/cs/ww/en/ps/3WL1232-2DG36-1AA2 | |
| Image database (product images, 2D dimension drawing http://www.automation.siemens.com/bilddb/cax_en.aspx?ml | gs, 3D models, device circuit diagrams,) |
| Tender specifications | |

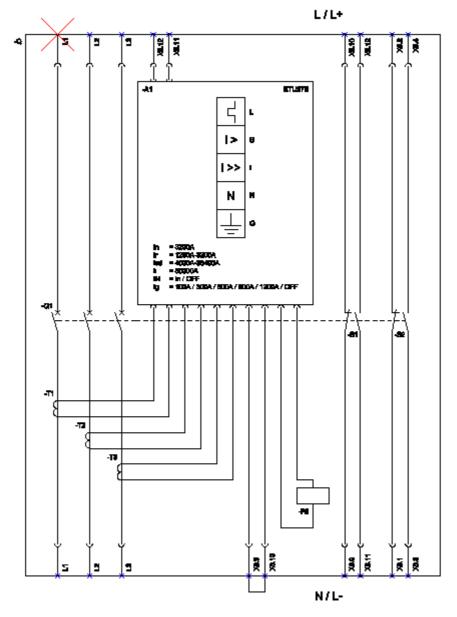
Tender specifications http://www.siemens.com/specifications











L (Long Fine Delay / Obwinstechnix), S (Short Wine Delay / Enrichlussichnix, Enrichtvoritgeri); I (Enrichtmannen / Karsachlumannhuix, unversögeri), V (Sentral Probablics / Ventralleiterachnix); E (Errund Funit Frotection / Endechlussechnix); F5 (Maglatch for trip unit / Analbaanspust); E1 - 5% (Mariliany suitch / Bilfaschalter);

last modified:

3/21/2020 🖸

12.29.2020 🔅 PNAP