SKMT 92, SKKL 92



SEMIPACK® 1

Thyristor / Diode Modules

SKKL 92 SKMT 92

Features

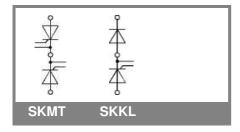
- Heat transfer through aluminium oxide ceramic isolated metal baseplate
- Hard soldered joints for high reliability
- UL recognized, file no. E 63 532

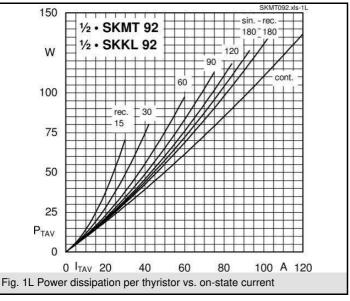
Typical Applications*

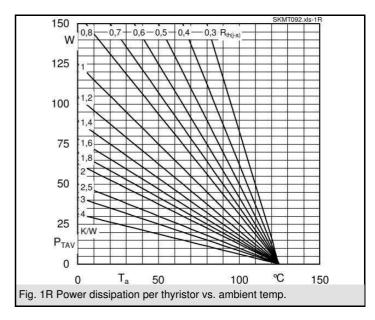
- Line rectifiers for transistorized AC motor controllers (SKKL)
- DC braking of AC motor (SKMT)
- 1) See the assembly instructions

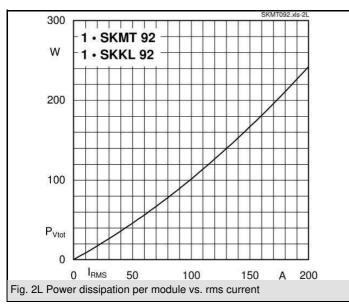
V_{RSM}	V_{RRM}, V_{DRM}	I _{TRMS} = 150 A (maximum value for continuous operation)		
V	V	$I_{TAV} = 95 \text{ A (sin. 180; T}_{c} = 85 \text{ °C)}$		
900	800	SKMT 92/08E		
1300	1200		SKKL 92/12E	
1500	1400	SKMT 92/14E		
1700	1600	SKMT 92/16E	SKKL 92/16E	
1900	1800	SKMT 92/18E		

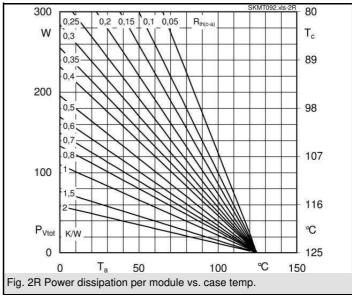
Symbol	Conditions	Values	Units
I _{TAV}	sin. 180; T _c = 85 (100) °C;	95 (68)	Α
I _D	P3/180; T _a = 45 °C; B2 / B6	70 / 85	Α
	P3/180F; T _a = 35 °C; B2 / B6	140 /175	Α
I _{RMS}	P3/180F; T _a = 35 °C; W1 / W3	190 / 3 * 135	Α
I _{TSM}	T _{vj} = 25 °C; 10 ms	2000	Α
	$T_{vj} = 125 ^{\circ}\text{C}; 10 \text{ms}$	1750	Α
i²t	$T_{vj} = 25 ^{\circ}\text{C}; 8,3 \dots 10 \text{ms}$	20000	A²s
	T _{vj} = 125 °C; 8,3 10 ms	15000	A²s
V _T	T _{vj} = 25 °C; I _T = 300 A	max. 1,65	V
$V_{T(TO)}$	$T_{vj}^{\ \ \ } = 125 ^{\circ}C$	max. 0,9	V
r _T	$T_{vj} = 125 ^{\circ}C$	max. 2	mΩ
I_{DD} ; I_{RD}	T_{vj} = 125 °C; V_{RD} = V_{RRM} ; V_{DD} = V_{DRM}	max. 20	mA
t _{gd}	$T_{vj} = 25 ^{\circ}\text{C}; I_{G} = 1 \text{A}; di_{G}/dt = 1 \text{A/\mus}$	1	μs
t _{gr}	$V_{D} = 0.67 * V_{DRM}$	2	μs
(di/dt) _{cr}	T _{vi} = 125 °C	max. 150	A/µs
(dv/dt) _{cr}	T _{vi} = 125 °C	max. 1000	V/µs
t _q	$T_{vi}^{3} = 125 ^{\circ}\text{C}$,	100	μs
I _H	T_{vj} = 25 °C; typ. / max.	150 / 250	mA
IL	T_{vj} = 25 °C; R_G = 33 Ω ; typ. / max.	300 / 600	mA
V _{GT}	$T_{vj} = 25 ^{\circ}\text{C}; \text{d.c.}$	min. 3	V
I _{GT}	$T_{vj}^{'} = 25 ^{\circ}C; d.c.$	min. 150	mA
V_{GD}	T_{vj}° = 125 °C; d.c.	max. 0,25	V
I_{GD}	T_{vj} = 125 °C; d.c.	max. 6	mA
R _{th(j-c)}	cont.; per thyristor / per module	0,28 / 0,14	K/W
R _{th(j-c)}	sin. 180; per thyristor / per module	0,3 / 0,15	K/W
R _{th(j-c)}	rec. 120; per thyristor / per module	0,32 / 0,16	K/W
R _{th(c-s)}	per thyristor / per module	0,2 / 0,1	K/W
T_{vj}		- 40 + 125	°C
T_{stg}		- 40 + 125	°C
V _{isol}	a. c. 50 Hz; r.m.s.; 1 s / 1 min.	3600 / 3000	V~
M _s	to heatsink	5 ± 15 % ¹⁾	Nm
M _t	to terminals	3 ± 15 %	Nm
а		5 * 9,81	m/s²
m	approx.	95	g
Case	SKMT	A 72	
	SKKL	A 59	

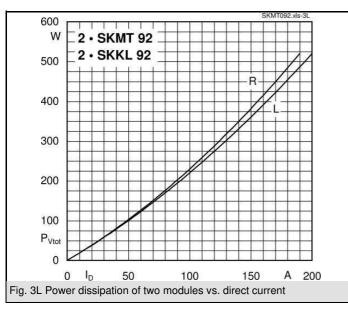


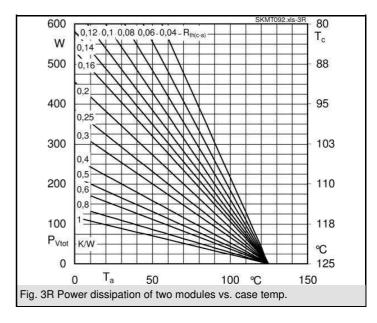




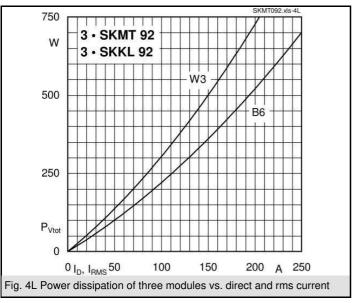


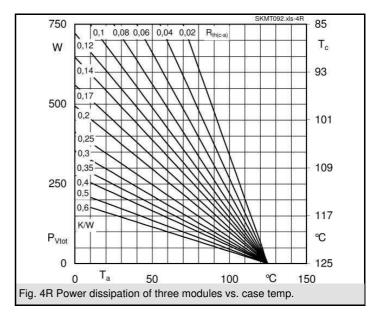


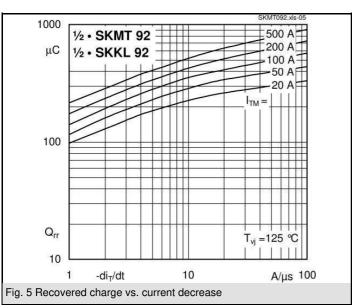


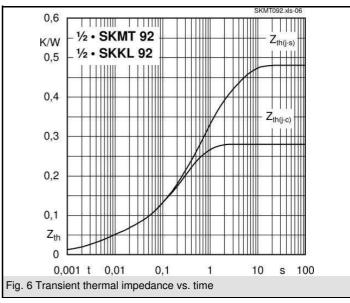


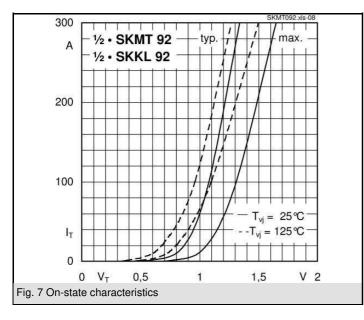
SKMT 92, SKKL 92

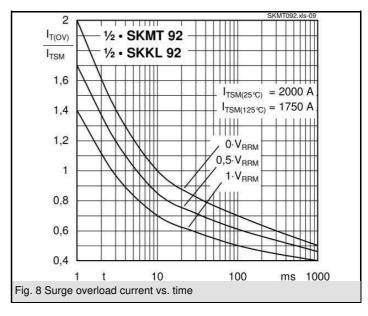


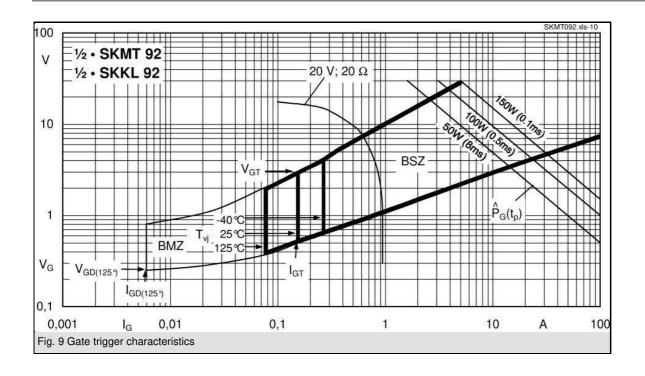


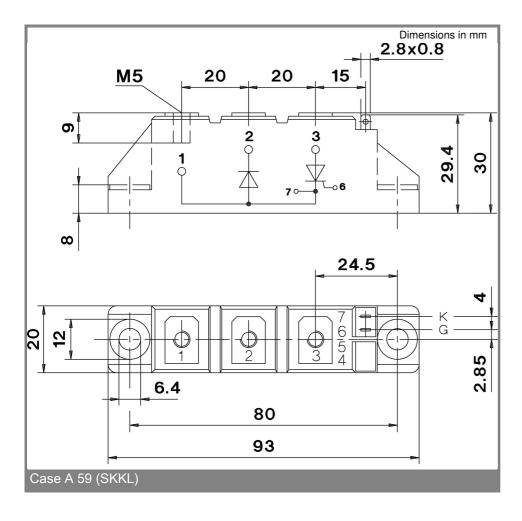


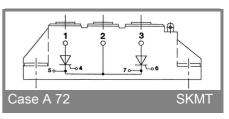












^{*} The specifications of our components may not be considered as an assurance of component characteristics. Components have to be tested for the respective application. Adjustments may be necessary. The use of SEMIKRON products in life support appliances and systems is subject to prior specification and written approval by SEMIKRON. We therefore strongly recommend prior consultation of our personal.