SKKT 72, SKKH 72, SKKT 72B



V_{RSM}	V_{RRM}, V_{DRM}	I _{TRMS} = 125 A (maximum value for continuous operation)			
V	V	I _{TAV} = 70 A (sin. 180; T _c = 85 °C)			
900	800	SKKT 72/08E	SKKT 72B08E	SKKH 72/08E	
1300	1200	SKKT 72/12E	SKKT 72B12E	SKKH 72/12E	
1500	1400	SKKT 72/14E	SKKT 72B14E	SKKH 72/14E	
1700	1600	SKKT 72/16E	SKKT 72B16E	SKKH 72/16E	
1900	1800	SKKT 72/18E	SKKT 72B18E	SKKH 72/18E	

SEMIPACK[®] 1

Thyristor / Diode Modules

SKKT 72 SKKH 72 SKKT 72B

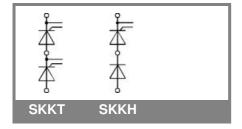
Features

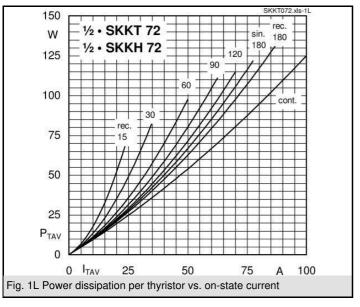
- Heat transfer through aluminium oxide ceramic isolated metal baseplate
- Hard soldered joints for high reliability
- UL recognized, file no. E 63 532

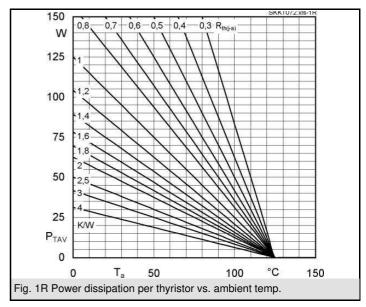
Typical Applications*

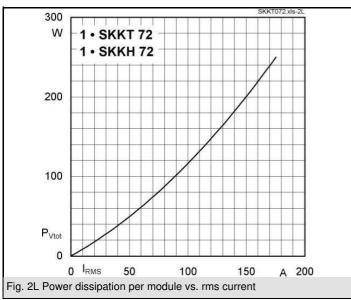
- DC motor control (e. g. for machine tools)
- · AC motor soft starters
- Temperature control (e. g. for ovens, chemical processes)
- Professional light dimming (studios, theaters)
- 1) See the assembly instructions

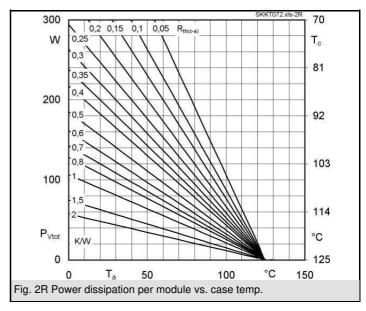
Symbol	Conditions	Values	Units
I _{TAV}	sin. 180; T _c = 85 (100) °C;	70 (50)	Α
I _D	P3/180; T _a = 45 °C; B2 / B6	62 / 75	Α
	P3/180F; T _a = 35 °C; B2 / B6	115 /145	Α
I_{RMS}	P3/180F; T _a = 35 °C; W1 / W3	155 / 3 * 115	Α
I _{TSM}	T _{vi} = 25 °C; 10 ms	1600	Α
	T _{vi} = 125 °C; 10 ms	1450	Α
i²t	T _{vj} = 25 °C; 8,3 10 ms	13000	A²s
	T _{vj} = 125 °C; 8,3 10 ms	10500	A²s
V _T	T _{vi} = 25 °C; I _T = 300 A	max. 1,9	V
$V_{T(TO)}$	T _{vj} = 125 °C	max. 0,9	V
r_{T}	T _{vj} = 125 °C	max. 3,5	mΩ
I_{DD} ; I_{RD}	T_{vj} = 125 °C; V_{RD} = V_{RRM} ; V_{DD} = V_{DRM}	max. 20	mA
t _{gd}	T_{vj} = 25 °C; I_G = 1 A; di_G/dt = 1 A/ μ s	1	μs
t_{gr}	$V_{D} = 0.67 * V_{DRM}$	1	μs
(di/dt) _{cr}	T _{vi} = 125 °C	max. 150	A/µs
(dv/dt) _{cr}	T _{vi} = 125 °C	max. 1000	V/µs
t _q	T _{vi} = 125 °C ,	80	μs
I _H	$T_{vj} = 25 ^{\circ}\text{C}$; typ. / max.	150 / 250	mA
I_L	$T_{vj} = 25 ^{\circ}\text{C}; R_{G} = 33 \Omega; \text{typ.} / \text{max.}$	300 / 600	mA
V _{GT}	T _{vi} = 25 °C; d.c.	min. 3	V
I_{GT}	$T_{vj} = 25 ^{\circ}\text{C}; \text{d.c.}$	min. 150	mA
V_{GD}	$T_{vj} = 125 ^{\circ}\text{C}; \text{d.c.}$	max. 0,25	V
I_{GD}	T _{vj} = 125 °C; d.c.	max. 6	mA
R _{th(j-c)}	cont.; per thyristor / per module	0,35 / 0,18	K/W
R _{th(j-c)}	sin. 180; per thyristor / per module	0,37 / 0,19	K/W
R _{th(j-c)}	rec. 120; per thyristor / per module	0,39 / 0,2	K/W
R _{th(c-s)}	per thyristor / per module	0,2 / 0,1	K/W
T_{vj}		- 40 + 125	°C
T _{stg}		- 40 + 125	°C
V _{isol}	a. c. 50 Hz; r.m.s.; 1 s / 1 min.	3600 / 3000	V~
M _s	to heatsink	5 ± 15 % ¹⁾	Nm
M_t	to terminals	3 ± 15 %	Nm
а		5 * 9,81	m/s²
m	approx.	95	g
Case	SKKT	A 46	
	SKKTB	A 48	
	SKKH	A 47	

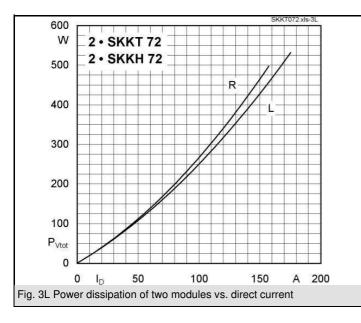


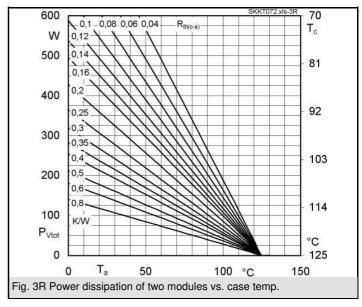




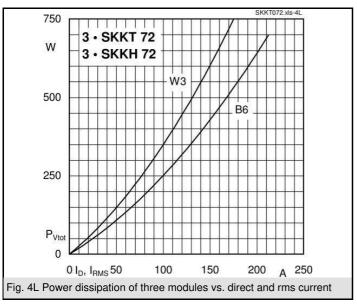


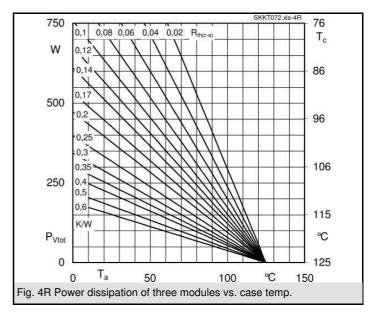


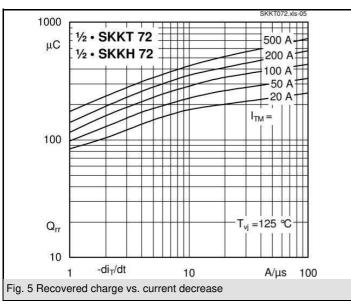


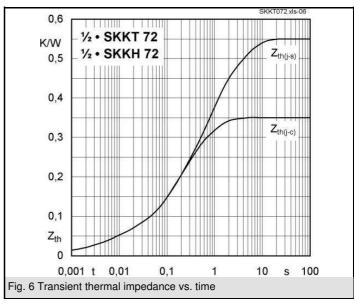


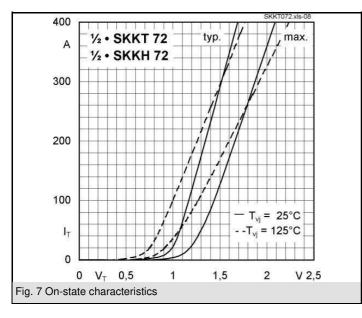
SKKT 72, SKKH 72, SKKT 72B

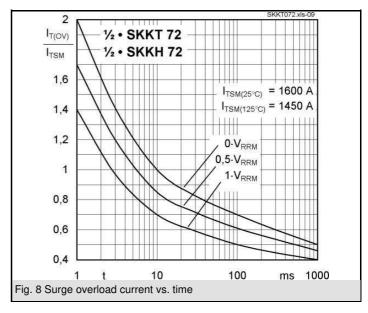


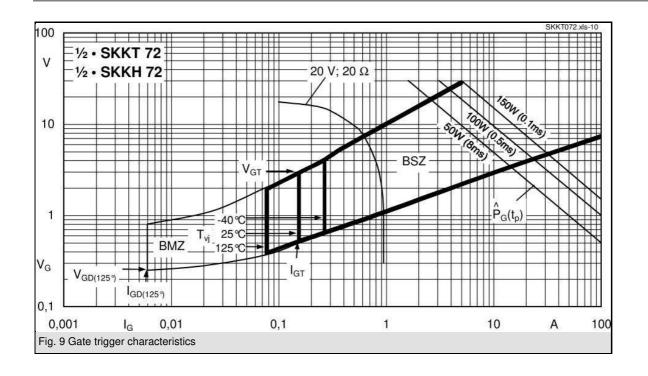


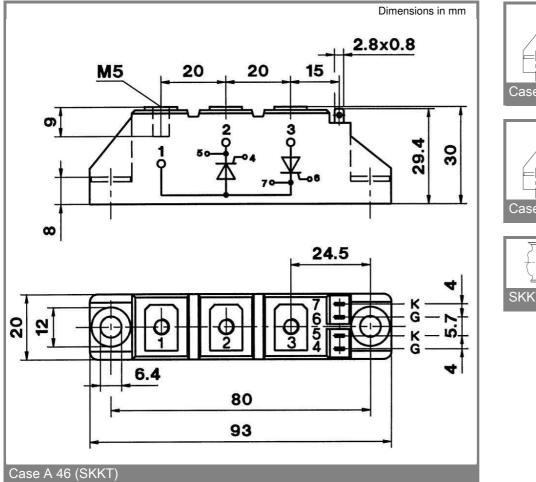


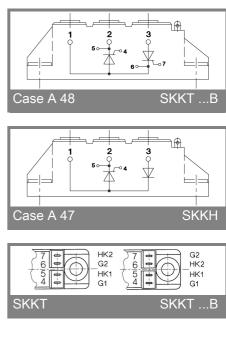












^{*} The specifications of our components may not be considered as an assurance of component characteristics. Components have to be tested for the respective application. Adjustments may be necessary. The use of SEMIKRON products in life support appliances and systems is subject to prior specification and written approval by SEMIKRON. We therefore strongly recommend prior consultation of our personal.