SKKT 122, SKKH 122



SEMIPACK[®] 2

Thyristor / Diode Modules

SKKT 122 SKKH 122

Features

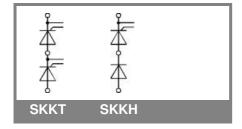
- Heat transfer through aluminium oxide ceramic isolated metal baseplate
- Hard soldered joints for high reliability
- UL recognized, file no. E 63 532

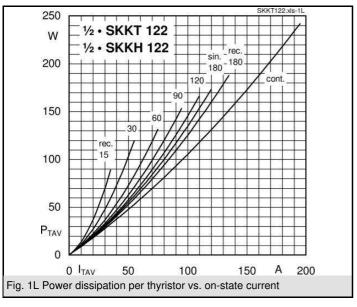
Typical Applications*

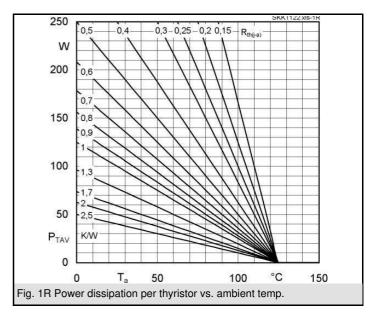
- DC motor control (e. g. for machine tools)
- Softstarter
- Temperature control (e. g. for ovens, chemical processes)
- Professional light dimming (studios, theaters)
- 1) See the assembly instructions

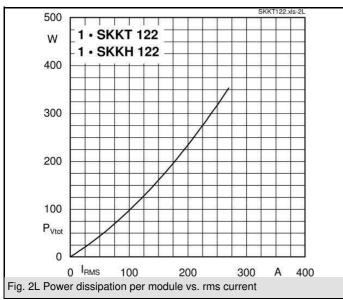
V_{RSM}	V_{RRM}, V_{DRM}	I _{TRMS} = 195 A (maximum value for continuous operation)		
V	V	I _{TAV} = 122 A (sin. 180; T _c = 88 °C)		
900	800	SKKT 122/08E	SKKH 122/08E	
1300	1200	SKKT 122/12E	SKKH 122/12E	
1500	1400	SKKT 122/14E	SKKH 122/14E	
1700	1600	SKKT 122/16E	SKKH 122/16E	
1900	1800	SKKT 122/18E	SKKH 122/18E	

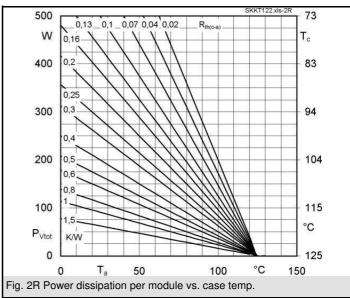
Symbol	Conditions	Values	Units
I _{TAV}	sin. 180; T _c = 85 (100) °C;	129 (92)	Α
I _D	P3/180; T _a = 45 °C; B2 / B6	82 / 105	Α
	P3/180F; T _a = 35 °C; B2 / B6	170 /200	Α
I _{RMS}	P3/180F; T _a = 35 °C; W1 / W3	235 / 3 * 160	Α
I _{TSM}	T _{vj} = 25 °C; 10 ms	3600	Α
	$T_{vj} = 125 ^{\circ}\text{C}; 10 \text{ms}$	3200	Α
i²t	$T_{vj} = 25 ^{\circ}\text{C}; 8,3 \dots 10 \text{ms}$	64800	A²s
	T _{vj} = 125 °C; 8,3 10 ms	51200	A²s
V_T	$T_{vj} = 25 ^{\circ}\text{C}; I_{T} = 360 \text{A}$	max. 1,55	V
$V_{T(TO)}$	T _{vj} = 125 °C	max. 0,85	V
r_T	$T_{vj} = 125 ^{\circ}C$	max. 2	mΩ
$I_{DD}; I_{RD}$	T_{vj} = 125 °C; V_{RD} = V_{RRM} ; V_{DD} = V_{DRM}	max. 40	mA
t _{gd}	$T_{vj} = 25 \text{ °C; } I_G = 1 \text{ A; } di_G/dt = 1 \text{ A/}\mu\text{s}$	1	μs
t _{gr}	$V_{D} = 0.67 * V_{DRM}$	2	μs
(di/dt) _{cr}	T _{vj} = 125 °C	max. 200	A/µs
(dv/dt) _{cr}	$T_{vj} = 125 ^{\circ}\text{C}$	max. 1000	V/µs
t_q	$T_{vj} = 125 ^{\circ}\text{C}$,	120	μs
I _H	$T_{vj} = 25 ^{\circ}\text{C}$; typ. / max.	100 / 300	mA
I_{L}	T_{vj} = 25 °C; R_G = 33 Ω ; typ. / max.	200 / 500	mA
V _{GT}	$T_{vj} = 25 ^{\circ}\text{C}; \text{d.c.}$	min. 2	V
I_{GT}	$T_{vj}^{3} = 25 ^{\circ}\text{C}; \text{d.c.}$	min. 150	mA
V_{GD}	$T_{vj} = 125 ^{\circ}\text{C}; \text{d.c.}$	max. 0,25	V
I_{GD}	T _{vj} = 125 °C; d.c.	max. 10	mA
$R_{th(j-c)}$	cont.; per thyristor / per module	0,2 / 0,1	K/W
R _{th(j-c)}	sin. 180; per thyristor / per module	0,21 / 0,105	K/W
R _{th(j-c)}	rec.120; per thyristor / per module	0,22 / 0,11	K/W
$R_{th(c-s)}$	per thyristor / per module	0,13 / 0,065	K/W
T_{vj}		- 40 + 125	°C
T_{stg}		- 40 + 125	°C
V_{isol}	a. c. 50 Hz; r.m.s.; 1 s / 1 min.	3600 / 3000	V~
M _s	to heatsink	5 ± 15 % ¹⁾	Nm
M _t	to terminal	5 ± 15 %	Nm
а		5 * 9,81	m/s²
m	approx.	165	g
Case	SKKT	A 21	
	SKKH	A 22	

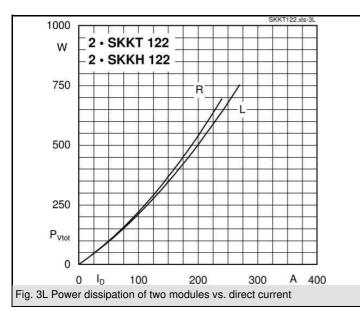


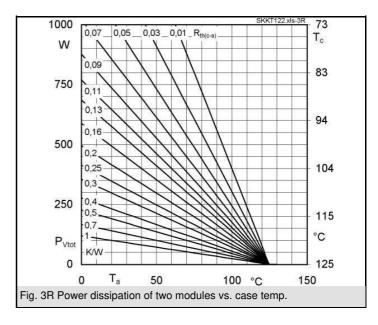




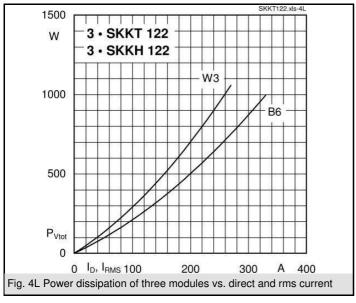


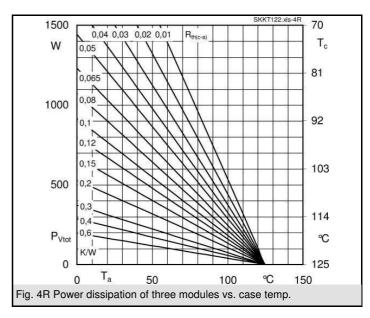


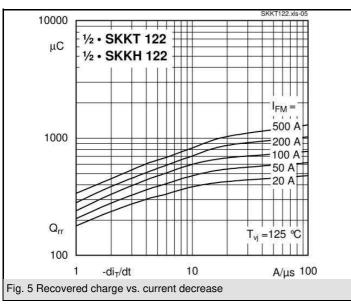


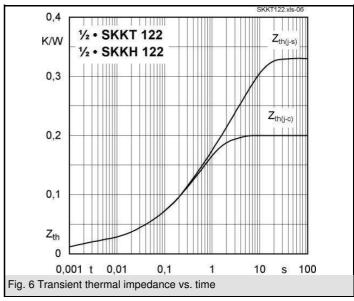


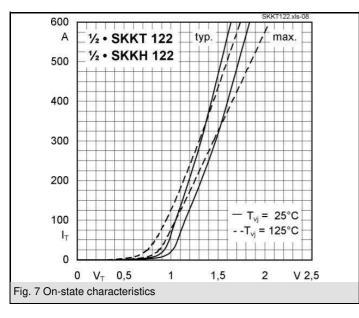
SKKT 122, SKKH 122

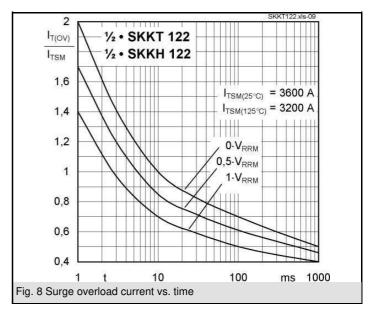


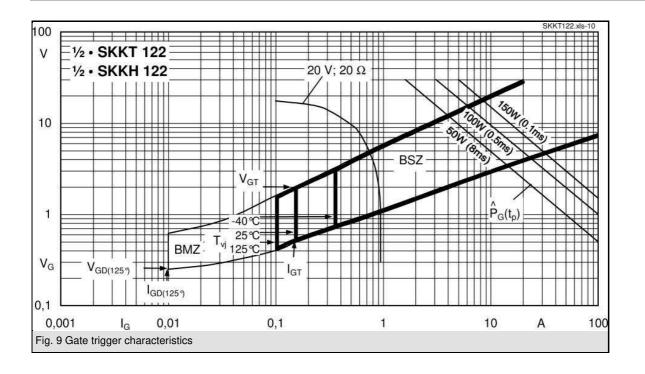


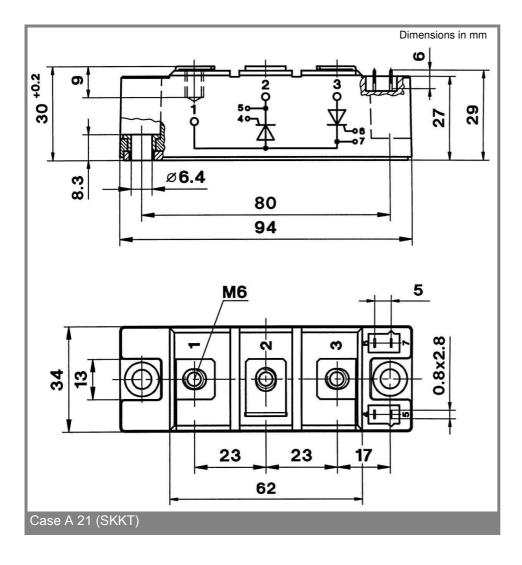


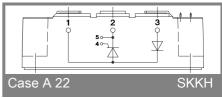












^{*} The specifications of our components may not be considered as an assurance of component characteristics. Components have to be tested for the respective application. Adjustments may be necessary. The use of SEMIKRON

SKKT 122, SKKH 122

products in life support appliances and systems is subject to prior specification and written approval by SEMIKRON. We therefore strongly recommend prior consultation of our personal.