Data sheet



SIPLUS S7-400 CPU 416-3 -25... +70°C with conformal coating based on 6ES7416-3XS07-0AB0. Central processing unit with: Work memory 16 MB, (8 MB code, 8 MB data), Interfaces 1st interface MPI/DP 12 Mbit/s, 2nd interface PROFIBUS DP, 3rd interface plug-in IFM module

General information	
Product type designation	CPU 416-3
HW functional status	01
Firmware version	V7.0
Product function	
• Isochronous mode	Yes; For PROFIBUS only
Engineering with	
Programming package	STEP 7 V5.4 or higher with HSP 261
CiR - Configuration in RUN	
CiR synchronization time, basic load	100 ms
CiR synchronization time, time per I/O byte	10 µs
Supply voltage	
Rated value (DC)	
• 24 V DC	No; Power supply via system power supply
Input current	
from backplane bus 5 V DC, typ.	1.1 A
from backplane bus 5 V DC, max.	1.3 A
from backplane bus 24 V DC, max.	450 mA; 150 mA per DP interface

PNAP

from interfere EVIDO move	00 mA. At each DD interfere
from interface 5 V DC, max.	90 mA; At each DP interface
Power loss	
Power loss, typ.	5.5 W
Power loss, max.	6.5 W
Memory	
Type of memory	RAM
Work memory	
• integrated	16 Mbyte
• integrated (for program)	8 Mbyte
• integrated (for data)	8 Mbyte
• expandable	No
Load memory	
expandable FEPROM	Yes; with Memory Card (FLASH)
• expandable FEPROM, max.	64 Mbyte
• integrated RAM, max.	1 Mbyte
expandable RAM	Yes; with Memory Card (RAM)
• expandable RAM, max.	64 Mbyte
Backup	
• present	Yes
• with battery	Yes; all data
• without battery	No
Battery	
Backup battery	
Backup current, typ.	180 μA; up to 40 °C
Backup current, max.	850 μA
Backup time, max.	Dealt with in the module data manual with the secondary conditions and the factors of influence
 Feeding of external backup voltage to CPU 	5 V DC to 15 V DC
CPU processing times	
for bit operations, typ.	12.5 ns
for word operations, typ.	12.5 ns
for fixed point arithmetic, typ.	12.5 ns
for floating point arithmetic, typ.	25 ns
CPU-blocks	
DB	
Number, max.	10 000; Number range: 1 to 16000
• Size, max.	64 kbyte
FB	
Number, max.	5 000; Number range: 0 to 7999
• Size, max.	64 kbyte



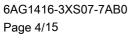
Ö PNAP

FC	
Number, max.	5 000; Number range: 0 to 7999
• Size, max.	64 kbyte
ОВ	
Number, max.	see instruction list
• Size, max.	64 kbyte
 Number of free cycle OBs 	1; OB 1
 Number of time alarm OBs 	8; OB 10-17
 Number of delay alarm OBs 	4; OB 20-23
 Number of cyclic interrupt OBs 	9; OB 30-38 (shortest cycle that can be set = 500 μ s)
 Number of process alarm OBs 	8; OB 40-47
Number of DPV1 alarm OBs	3; OB 55-57
 Number of isochronous mode OBs 	4; OB 61-64
 Number of multicomputing OBs 	1; OB 60
 Number of background OBs 	1; OB 90
 Number of startup OBs 	3; OB 100-102
 Number of asynchronous error OBs 	9; OB 80-88
 Number of synchronous error OBs 	2; OB 121, 122
Nesting depth	
per priority class	24
 additional within an error OB 	2

Counters, timers and their retentivity	
S7 counter	
Number	2 048
Retentivity	
— adjustable	Yes
— lower limit	0
— upper limit	2 047
— preset	Z 0 to Z 7
Counting range	
— lower limit	0
— upper limit	999
IEC counter	
• present	Yes
● Type	SFB
Number	Unlimited (limited only by RAM capacity)
S7 times	
• Number	2 048
Retentivity	
— adjustable	Yes
— lower limit	0



— upper limit	2 047
— preset	No times retentive
Time range	
— lower limit	10 ms
— upper limit	9 990 s
IEC timer	
• present	Yes
• Type	SFB
• Number	Unlimited (limited only by RAM capacity)
Data areas and their retentivity	
retentive data area in total	Total working and load memory (with backup battery)
Flag	
• Number, max.	16 kbyte; Size of bit memory address area
Retentivity available	Yes
 Retentivity preset 	MB 0 to MB 15
 Number of clock memories 	8; in 1 memory byte
Local data	
● adjustable, max.	32 kbyte
• preset	16 kbyte
Address area	
I/O address area	
• Inputs	16 kbyte
Outputs	16 kbyte
Process image	
Inputs, adjustable	16 kbyte
 Outputs, adjustable 	16 kbyte
Inputs, default	512 byte
 Outputs, default 	512 byte
• consistent data, max.	244 byte
 Access to consistent data in process image 	Yes
Subprocess images	
 Number of subprocess images, max. 	15
Digital channels	
• Inputs	131 072
— of which central	131 072
Outputs	131 072



Analog channels

• Inputs

Outputs

— of which central



8 192

8 192

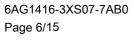
8 192

— of which central	8 192
Hardware configuration	
Number of expansion units, max.	21
connectable OPs	95
Multicomputing	Yes; 4 CPUs max. (with UR1 or UR2)
Interface modules	
Number of connectable IMs (total), max.	6
 Number of connectable IM 460s, max. 	6
 Number of connectable IM 463s, max. 	4; IM 463-2
Number of DP masters	
• integrated	2
• via CP	10; CP 443-5 Extended
● via IM 467	4
 Mixed mode IM + CP permitted 	No; IM 467 cannot be used jointly with CP 443-5 Ext. or CP 443-1 in PROFINET IO mode
• via interface module	1
 Number of pluggable S5 modules (via adapter capsule in central device), max. 	6
Number of IO Controllers	
• integrated	0
● via CP	4; No mixed operation of CP443-1 EX40 and CP443-1 EX 41/EX20/GX20, max. 4 in central controller
Number of operable FMs and CPs (recommended)	
• FM	Limited by number of slots and number of connections
● CP, PtP	CP 440: Limited by number of slots; CP 441: limited by number of connections
PROFIBUS and Ethernet CPs	14; In total max. 10 CPs as DP master and PROFINET controller, of which up to 10 IMs or CPs as DP master and up to 4 CPs as PROFINET controller
Slots	
• required slots	2
Time of day	
Clock	
Hardware clock (real-time)	Yes
 retentive and synchronizable 	Yes
. D 1. 11	4

Hardware clock (real-time)	Yes	
• retentive and synchronizable	Yes	
Resolution	1 ms	
 Deviation per day (buffered), max. 	1.7 s; Power off	
 Deviation per day (unbuffered), max. 	8.6 s; For power On	
Operating hours counter		
Number	16	
 Number/Number range 	0 to 15	
Range of values	SFCs 2, 3 and 4: 0 to 32767 hours SFC 101: 0 to 2^31 - 1 hours	



Granularity	1 h
• retentive	Yes
Clock synchronization	
supported	Yes
● to MPI, master	Yes
to MPI, slave	Yes
• to DP, master	Yes
• to DP, slave	Yes
• in AS, master	Yes
• in AS, slave	Yes
• on Ethernet via NTP	No; Via CP
• to IF 964 DP	Yes
Time difference in system when synchronizing via	
• MPI, max.	200 ms
Interfaces Interfaces/bus type	1 x MPI/PROFIBUS DP, 1 x PROFIBUS DP, 1 x PROFIBUS DP
interfaces/bus type	(optionally pluggable)
Number of RS 485 interfaces	2; Combined MPI / PROFIBUS DP and PROFIBUS DP
Number of other interfaces	1; PROFIBUS DP with IF 964-DP (plug-in option; MLFB: 6ES7964-2AA04-0AB0)
1. Interface	
Interface type	Integrated
	Integrated RS 485 / PROFIBUS + MPI
Interface type	
Interface type Physics	RS 485 / PROFIBUS + MPI
Interface type Physics Isolated	RS 485 / PROFIBUS + MPI Yes
Interface type Physics Isolated Power supply to interface (15 to 30 V DC), max.	RS 485 / PROFIBUS + MPI Yes
Interface type Physics Isolated Power supply to interface (15 to 30 V DC), max. Protocols	RS 485 / PROFIBUS + MPI Yes 150 mA
Interface type Physics Isolated Power supply to interface (15 to 30 V DC), max. Protocols • MPI	RS 485 / PROFIBUS + MPI Yes 150 mA Yes
Interface type Physics Isolated Power supply to interface (15 to 30 V DC), max. Protocols • MPI • PROFIBUS DP master	RS 485 / PROFIBUS + MPI Yes 150 mA Yes Yes
Interface type Physics Isolated Power supply to interface (15 to 30 V DC), max. Protocols • MPI • PROFIBUS DP master • PROFIBUS DP slave	RS 485 / PROFIBUS + MPI Yes 150 mA Yes Yes
Interface type Physics Isolated Power supply to interface (15 to 30 V DC), max. Protocols • MPI • PROFIBUS DP master • PROFIBUS DP slave MPI	RS 485 / PROFIBUS + MPI Yes 150 mA Yes Yes Yes Yes Yes
Interface type Physics Isolated Power supply to interface (15 to 30 V DC), max. Protocols • MPI • PROFIBUS DP master • PROFIBUS DP slave MPI • Number of connections	RS 485 / PROFIBUS + MPI Yes 150 mA Yes Yes Yes Yes 44; If a diagnostics repeater is used on the line, the number of connection resources on the line is reduced by 1
Interface type Physics Isolated Power supply to interface (15 to 30 V DC), max. Protocols • MPI • PROFIBUS DP master • PROFIBUS DP slave MPI • Number of connections • Transmission rate, max.	RS 485 / PROFIBUS + MPI Yes 150 mA Yes Yes Yes Yes 44; If a diagnostics repeater is used on the line, the number of connection resources on the line is reduced by 1
Interface type Physics Isolated Power supply to interface (15 to 30 V DC), max. Protocols • MPI • PROFIBUS DP master • PROFIBUS DP slave MPI • Number of connections • Transmission rate, max. Services	RS 485 / PROFIBUS + MPI Yes 150 mA Yes Yes Yes 44; If a diagnostics repeater is used on the line, the number of connection resources on the line is reduced by 1 12 Mbit/s



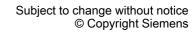
PROFIBUS DP master

— S7 basic communication

— S7 communication, as client

- S7 communication, as server

- S7 communication



Yes

Yes

Yes

Yes

• Number of connections, max.	32; If a diagnostics repeater is used on the line, the number of connection resources on the line is reduced by 1
• Transmission rate, max.	12 Mbit/s
Number of DP slaves, max.	32
Services	
— PG/OP communication	Yes
— Routing	Yes; S7 routing
 Global data communication 	No
 S7 basic communication 	Yes
— S7 communication	Yes
 S7 communication, as client 	Yes
 S7 communication, as server 	Yes
— Equidistance	Yes
— Isochronous mode	Yes
— SYNC/FREEZE	Yes
 Activation/deactivation of DP slaves 	Yes
 Direct data exchange (slave-to-slave communication) 	Yes
— DPV1	Yes
Address area	
— Inputs, max.	2 kbyte
— Outputs, max.	2 kbyte
User data per DP slave	
— User data per DP slave, max.	244 byte
— Inputs, max.	244 byte
— Outputs, max.	244 byte
— Slots, max.	244
— per slot, max.	128 byte
PROFIBUS DP slave	
 Number of connections 	32
• GSD file	http://support.automation.siemens.com/WW/view/en/113652
Transmission rate, max.	12 Mbit/s
automatic baud rate search	No
 Address area, max. 	32; Virtual slots
 User data per address area, max. 	32 byte
— of which consistent, max.	32 byte
Services	
— PG/OP communication	Yes; with interface active
— Routing	Yes; with interface active
 Global data communication 	No
— S7 basic communication	No



— S7 communication	Yes
 S7 communication, as client 	Yes
 S7 communication, as server 	Yes
 Direct data exchange (slave-to-slave communication) 	No
— DPV1	No
Transfer memory	
— Inputs	244 byte
— Outputs	244 byte

2. Interface	
Interface type	Integrated
Physics	RS 485 / PROFIBUS
Isolated	Yes
Power supply to interface (15 to 30 V DC), max.	150 mA
Number of connection resources	32
Protocols	
 PROFIBUS DP master 	Yes
PROFIBUS DP slave	Yes
PROFIBUS DP master	
Number of connections, max.	32
Transmission rate, max.	12 Mbit/s
Number of DP slaves, max.	125
Services	
— PG/OP communication	Yes
— Routing	Yes; S7 routing
 Global data communication 	No
 S7 basic communication 	Yes
— S7 communication	Yes
 — S7 communication, as client 	Yes
 S7 communication, as server 	Yes
— Equidistance	Yes
— Isochronous mode	Yes
— SYNC/FREEZE	Yes
 Activation/deactivation of DP slaves 	Yes
 Direct data exchange (slave-to-slave 	Yes
communication)	
— DPV1	Yes
Address area	
— Inputs, max.	8 kbyte
— Outputs, max.	8 kbyte
User data per DP slave	



Ö PNAP

User data per DP slave, max.	244 byte
— Inputs, max.	244 byte
— Outputs, max.	244 byte
— Slots, max.	244
— per slot, max.	128 byte
PROFIBUS DP slave	
Number of connections	32
• GSD file	http://support.automation.siemens.com/WW/view/en/113652
• Transmission rate, max.	12 Mbit/s
 Address area, max. 	32
 User data per address area, max. 	32 byte
— of which consistent, max.	32 byte
Services	
— Routing	Yes; with interface active
Transfer memory	
— Inputs	244 byte
— Outputs	244 byte

Interface type	pluggable interface module (IF), technical data as for 2nd
81.	interface
Plug-in interface modules	IF 964-DP (MLFB: 6ES7964-2AA04-0AB0)
Physics	RS 485 / PROFIBUS
Isolated	Yes
Power supply to interface (15 to 30 V DC), max.	150 mA
automatic detection of transmission rate	No
Number of connection resources	32
Protocols	
• MPI	No
 PROFIBUS DP master 	Yes
 PROFIBUS DP slave 	Yes
PROFIBUS DP master	
Number of connections, max.	32
 Transmission rate, max. 	12 Mbit/s
 Number of DP slaves, max. 	125
Services	
— PG/OP communication	Yes
— Routing	Yes; S7 routing
 Global data communication 	No
 — S7 basic communication 	Yes
— S7 communication	Yes
 — S7 communication, as client 	Yes



0-	V
— S7 communication, as server	Yes
— Equidistance	Yes
— Isochronous mode	Yes
— SYNC/FREEZE	Yes
 Activation/deactivation of DP slaves 	Yes
 — Direct data exchange (slave-to-slave communication) 	Yes
— DPV0	Yes
— DPV1	Yes
Address area	
— Inputs, max.	8 kbyte
— Outputs, max.	8 kbyte
User data per DP slave	
— User data per DP slave, max.	244 byte
— Inputs, max.	244 byte
— Outputs, max.	244 byte
— Slots, max.	244
— per slot, max.	128 byte
PROFIBUS DP slave	
Number of connections	32
• GSD file	http://support.automation.siemens.com/WW/view/en/113652
• Transmission rate, max.	12 Mbit/s
automatic baud rate search	No
 Address area, max. 	32
 User data per address area, max. 	32 byte
— of which consistent, max.	32 byte
Services	
— PG/OP communication	Yes
— Routing	Yes; with interface active
 Global data communication 	No
— S7 basic communication	No
— S7 communication	Yes
 S7 communication, as client 	Yes
 S7 communication, as server 	Yes
 — Direct data exchange (slave-to-slave communication) 	No
— DPV1	No
Transfer memory	
— Inputs	244 byte
— Outputs	244 byte
Protocols	



Open IE communication	
• ISO-on-TCP (RFC1006)	Via CP 443-1 and loadable FB
— Data length, max.	1 452 bytes via CP 443-1 Adv.
Web server	
• supported	No
Isochronous mode	
Equidistance	Yes
Number of DP masters with isochronous mode	3
User data per isochronous slave, max.	244 byte
shortest clock pulse	1 ms; 0.5 ms without use of SFC 126, 127
max. cycle	32 ms
Communication functions	
PG/OP communication	Yes
Number of connectable OPs without message	95
processing	
Number of connectable OPs with message	95; When using Alarm_S/SQ and Alarm_D/DQ
processing	
Data record routing	Yes
Global data communication	
• supported	Yes
 Number of GD loops, max. 	16
 Number of GD packets, transmitter, max. 	16
 Number of GD packets, receiver, max. 	32
 Size of GD packets, max. 	54 byte
• Size of GD packet (of which consistent), max.	1 variable
S7 basic communication	
• supported	Yes
 User data per job, max. 	76 byte
 User data per job (of which consistent), max. 	1 variable
S7 communication	
• supported	Yes
• as server	Yes
• as client	Yes
User data per job, max.	64 kbyte
• User data per job (of which consistent), max.	462 byte; 1 variable
S5 compatible communication	
• supported	Yes; Via FC AG_SEND and AG_RECV, max. via 10 CP 443-1 or 443-5
User data per job, max.	8 kbyte
User data per job (of which consistent), max.	240 byte
	04/04



• Number of simultaneous AG-SEND/AG-RECV



orders per CPU, max.

64/64

☼ PNAP

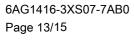
Standard communication (FMS)	
• supported	Yes; Via CP and loadable FB
Number of connections	
• overall	96
 usable for PG communication 	95
 reserved for PG communication 	1
 adjustable for PG communication, max. 	0
 usable for OP communication 	95
 reserved for OP communication 	1
 adjustable for OP communication, max. 	0
 usable for S7 basic communication 	94
 reserved for S7 basic communication 	0
 adjustable for S7 basic communication, 	0
max.	
 usable for S7 communication 	94
 reserved for S7 communication 	0
 adjustable for S7 communication, max. 	0
usable for routing	47
— reserved for routing	0
adjustable for routing, max.	0

S7 message functions	
Number of login stations for message functions, max.	95; Max. 95 with Alarm_S/SQ and Alarm_D/DQ (OPs); max. 16
	with Alarm, Alarm_8, Alarm_8P, Notify and Notify_8 (e.g. WinCC)
Symbol-related messages	Yes
SCAN procedure	Yes
Program alarms	Yes
Process diagnostic messages	Yes
simultaneously active Alarm-S blocks, max.	1 000; Simultaneously active alarm_S/SQ blocks or alarm_D/DQ blocks
Alarm 8-blocks	Yes
 Number of instances for alarm 8 and S7 communication blocks, max. 	4 000
• preset, max.	600
Process control messages	Yes
Number of archives that can log on simultaneously (SFB 37 AR_SEND)	32
Number of messages	
• overall, max.	1 024
• in 100 ms grid, max.	128
• in 500 ms grid, max.	512
● in 1000 ms grid, max.	1 024
Number of additional values	



• with 100 ms grid, max.	1
• with 500, 1000 ms grid, max.	10

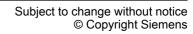
• with 500, 1000 ms grid, max.	10
Test commissioning functions	
Status block	Yes; Up to 16 simultaneously
Single step	Yes
Number of breakpoints	16
Status/control	
Status/control variable	Yes; Up to 16 variable tables
 Variables 	Inputs/outputs, memory bits, DBs, distributed I/Os, timers, counters
 Number of variables, max. 	70; Status/control
Forcing	
• Forcing	Yes
• Forcing, variables	Inputs, outputs, bit memories, peripheral inputs, peripheral outputs
 Number of variables, max. 	512
Diagnostic buffer	
• present	Yes
 Number of entries, max. 	3 200
— adjustable	Yes
— preset	120
Service data	
• can be read out	Yes
Standards, approvals, certificates	
CE mark	Yes
EAC (formerly Gost-R)	Yes
Ambient conditions	
Ambient temperature during operation	
• min.	-25 °C; = Tmin
• max.	70 °C; = Tmax
Altitude during operation relating to sea level	
 Installation altitude above sea level, max. 	5 000 m
Ambient air temperature-barometric pressure- altitude	Tmin Tmax at 1 140 hPa 795 hPa (-1 000 m +2 000 m) // Tmin (Tmax - 10 K) at 795 hPa 658 hPa (+2 000 m +3 500 m) // Tmin (Tmax -20 K) at 658 hPa 540 hPa (+3 500 m +5 000 m)
Relative humidity	
 With condensation, tested in accordance with IEC 60068-2-38, max. 	100 %; RH incl. condensation / frost (no commissioning in bedewed state), horizontal installation
Resistance	



Use in stationary industrial systems

to EN 60721-3-3

— to biologically active substances according



Yes; Class 3B2 mold, fungus and dry rot spores (with the

exception of fauna); Class 3B3 on request

— to chemically active substances according to EN 60721-3-3	Yes; Class 3C4 (RH < 75 %) incl. salt spray acc. to EN 60068-2-52 (severity degree 3); *
 to mechanically active substances according to EN 60721-3-3 	Yes; Class 3S4 incl. sand, dust, *
Use on ships/at sea	
 to biologically active substances according to EN 60721-3-6 	Yes; Class 6B2 mold and fungal spores (excluding fauna); Class 6B3 on request
 to chemically active substances according to EN 60721-3-6 	Yes; Class 6C3 (RH < 75 %) incl. salt spray acc. to EN 60068-2-52 (severity degree 3); *
 to mechanically active substances according to EN 60721-3-6 	Yes; Class 6S3 incl. sand, dust; *
Usage in industrial process technology	
 Against chemically active substances acc. to EN 60654-4 	Yes; Class 3 (excluding trichlorethylene)
 Environmental conditions for process, measuring and control systems acc. to ANSI/ISA-71.04 	Yes; Level GX group A/B (excluding trichlorethylene; harmful gas concentrations up to the limits of EN 60721-3-3 class 3C4 permissible); level LC3 (salt spray) and level LB3 (oil)
Remark	
 Note regarding classification of environmental conditions acc. to EN 60721, EN 60654-4 and ANSI/ISA-71.04 	* The supplied plug covers must remain in place over the unused interfaces during operation!
Conformal coating	
 Coatings for printed circuit board assemblies acc. to EN 61086 	Yes; Class 2 for high reliability
 Protection against fouling acc. to EN 60664-3 	Yes; Type 1 protection
 Military testing according to MIL-I-46058C, Amendment 7 	Yes; Discoloration of coating possible during service life
 Qualification and Performance of Electrical Insulating Compound for Printed Board Assemblies according to IPC-CC-830A 	Yes; Conformal coating, Class A
Configuration	
Configuration software	
• STEP 7	Yes
Programming	
Command set	see instruction list
Mosting levels	7

Configuration	
Configuration software	
• STEP 7	Yes
Programming	
Command set	see instruction list
Nesting levels	7
 Access to consistent data in process image 	Yes
System functions (SFC)	see instruction list
 System function blocks (SFB) 	see instruction list
Programming language	
— LAD	Yes
— FBD	Yes
— STL	Yes



— SCL	Yes
— CFC	Yes
— GRAPH	Yes
— HiGraph®	Yes
Number of simultaneously active SFCs	
— DPSYC_FR	2; SFC 11; per interface
— D_ACT_DP	8; SFC 12; per interface
— RD_REC	8; SFC 59; per interface
— WR_REC	8; SFC 58; per interface
— WR_PARM	8; SFC 55; per interface
— PARM_MOD	1; SFC 57; per interface
— WR_DPARM	2; SFC 56; per interface
— DPNRM_DG	8; SFC 13; per interface
— RDSYSST	8; SFC 51
— DP_TOPOL	1; SFC 103; per interface
Number of simultaneously active SFBs	
— RDREC	8; SFB 52; per interface, but not more than 32 across all external interfaces
— WRREC	8; SFB 53; per interface, but not more than 32 across all external interfaces
Know-how protection	
User program protection/password protection	Yes
 Block encryption 	Yes; With S7 block Privacy
Dimensions	
Width	50 mm
Height	290 mm
Depth	219 mm
Weights	
Weight, approx.	900 g

