## **SIEMENS**

Data sheet 3RV1031-4AA10



Circuit breaker size S2 for motor protection, Class 10 A-release 11...16 A Short-circuit release 208 A Screw terminal Standard switching capacity !!! Phased-out product !!! Successor is SIRIUS 3RV2 Preferred successor type is >>3RV2031-4TA10<<

product brand name	SIRIUS
product designation	circuit breaker
design of the product	for motor protection
General technical data	
product extension auxiliary switch	Yes
power loss [W] for rated value of the current	
<ul> <li>at AC in hot operating state</li> </ul>	14.5 W
at AC in hot operating state per pole	4.8 W
surge voltage resistance rated value	6 000 V
protection class IP on the front	IP20
shock resistance	25g / 11 ms
mechanical service life (switching cycles) of the main contacts typical	50 000
continuous current rated value	16 A
Ambient conditions	
installation altitude at height above sea level maximum	2 000 m
<ul> <li>ambient temperature during operation</li> </ul>	-20 +60 °C
ambient temperature during storage	-50 +80 °C
ambient temperature during transport	-50 +80 °C
Main circuit	
number of poles for main current circuit	3
adjustable current response value current of the current-dependent overload release	11 16 A
operating voltage rated value	690 V
<ul> <li>operating voltage at AC-3 rated value maximum</li> </ul>	690 V
operational current at AC-3 at 400 V rated value	16 A
operating power at AC-3	
at 400 V rated value	7.5 kW
operating frequency at AC-3 maximum	15 1/h
Auxiliary circuit	
number of CO contacts for auxiliary contacts	0
Protective and monitoring functions	
product function	
<ul> <li>ground fault detection</li> </ul>	No
phase failure detection	Yes
trip class	CLASS 10
breaking capacity maximum short-circuit current (Icu)	

100 kA • at AC at 240 V rated value • at AC at 400 V rated value 50 kA • at AC at 500 V rated value 12 kA • at AC at 690 V rated value 5 kA Short-circuit protection design of the overcurrent release and short-circuit thermomagnetic release Installation/ mounting/ dimensions mounting position anv fastening method screw and snap-on mounting onto 35 mm standard mounting rail according to DIN EN 50022 height 140 mm width 55 mm depth 149 mm required spacing with side-by-side mounting backwards 0 mm • at the side 0 mm Connections/ Terminals product function removable terminal for auxiliary and No control circuit type of electrical connection • for main current circuit screw-type terminals with box terminals • for auxiliary and control circuit screw-type terminals arrangement of electrical connectors for main current front side circuit type of connectable conductor cross-sections • for main contacts - solid 2x (0.75 ... 16 mm<sup>2</sup>) - stranded 2x (0.75 ... 25 mm²), 1x (0.75 ... 35 mm²) 2x (0.75 ... 16 mm²), 0.75 ... 25 mm² finely stranded with core end processing

Certificates/ approvals

## **General Product Approval**

· at AWG cables for main contacts

For use in hazardous locations









2x (18 ... 2), 1x (18 ... 2)





**Declaration of Conformity** 

**Test Certificates** 

Marine / Shipping



**Miscellaneous** 

Special Test Certificate Type Test
Certificates/Test
Report





Marine / Shipping

other









Confirmation

**Miscellaneous** 

other

Railway





## Further information

Information- and Downloadcenter (Catalogs, Brochures,...)

https://www.siemens.com/ic10

Industry Mall (Online ordering system)

https://mall.industry.siemens.com/mall/en/en/Catalog/product?mlfb=3RV1031-4AA10

Cax online generator

http://support.automation.siemens.com/WW/CAXorder/default.aspx?lang=en&mlfb=3RV1031-4AA10

Service&Support (Manuals, Certificates, Characteristics, FAQs,...)

https://support.industry.siemens.com/cs/ww/en/ps/3RV1031-4AA10

 $Image\ database\ (product\ images,\ 2D\ dimension\ drawings,\ 3D\ models,\ device\ circuit\ diagrams,\ EPLAN\ macros,\ ...)$ 

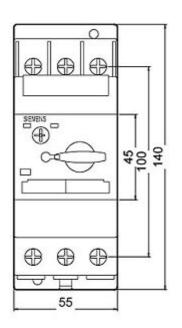
http://www.automation.siemens.com/bilddb/cax\_de.aspx?mlfb=3RV1031-4AA10&lang=en

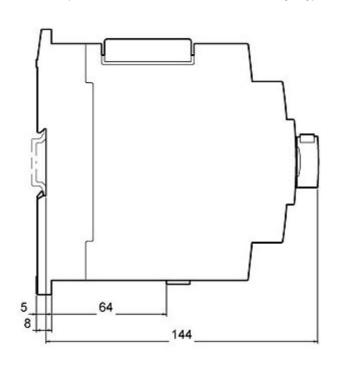
Characteristic: Tripping characteristics, I2t, Let-through current


https://support.industry.siemens.com/cs/ww/en/ps/3RV1031-4AA10/char

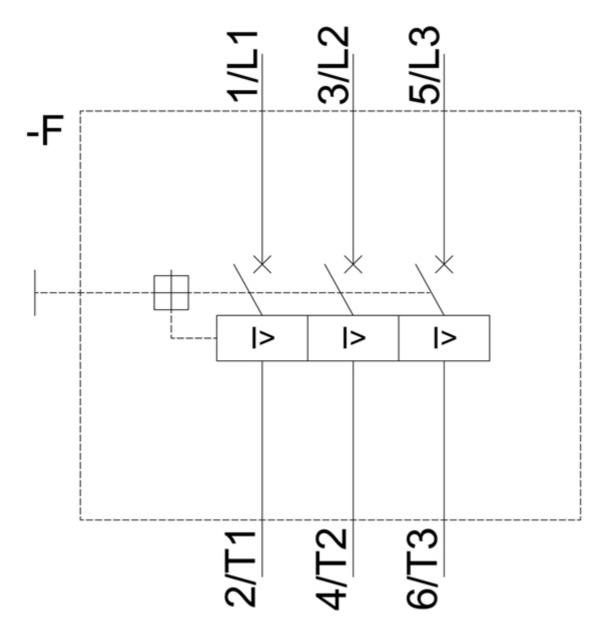
Further characteristics (e.g. electrical endurance, switching frequency)

http://www.automation.siemens.com/bilddb/index.aspx?view=Search&mlfb=3RV1031-4AA10&objecttype=14&gridview=view1









last modified: 12/4/2020 🖸